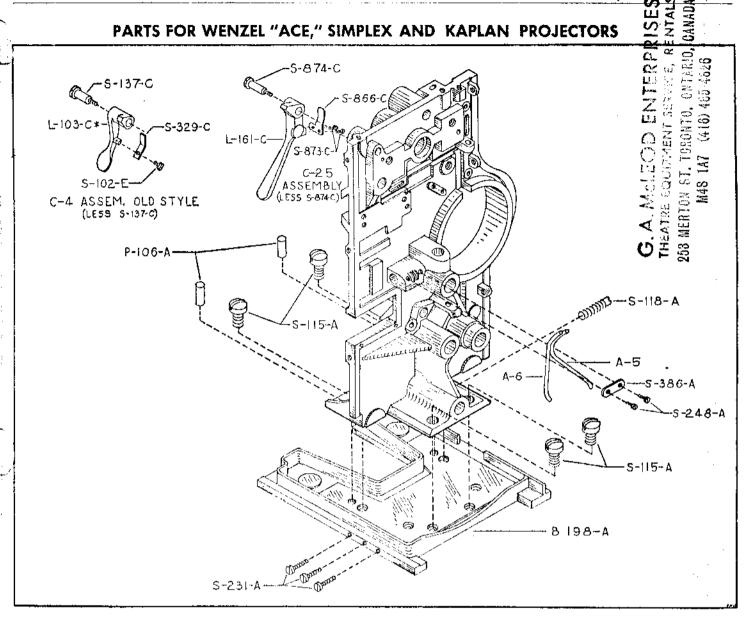
Fil m-Tech

The information contained in this Adobe Acrobat pdf file is provided at your own risk and good judgment.

These manuals are designed to facilitate the exchange of information related to cinema projection and film handling, with no warranties nor obligations from the authors, for qualified field service engineers.

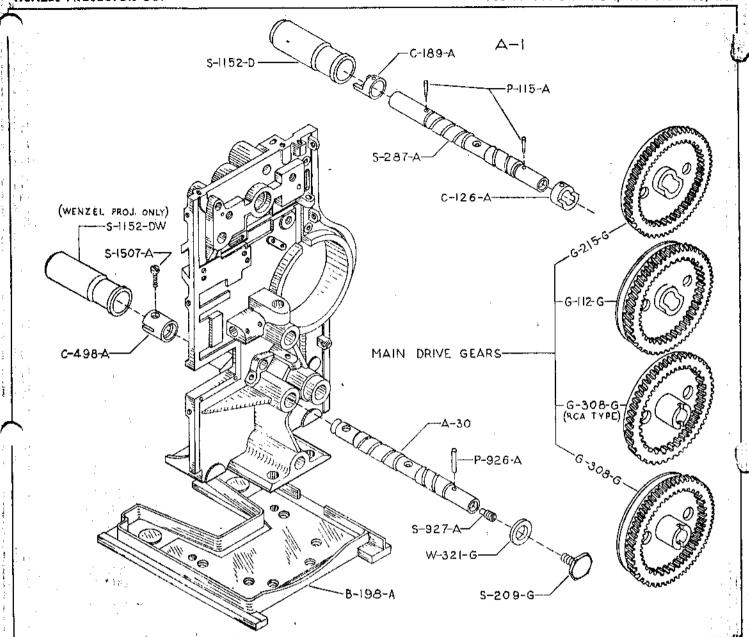
If you are not a qualified technician, please make no adjuatments to anything you may read about in these Adobe manual downloads

www.film-tech.com



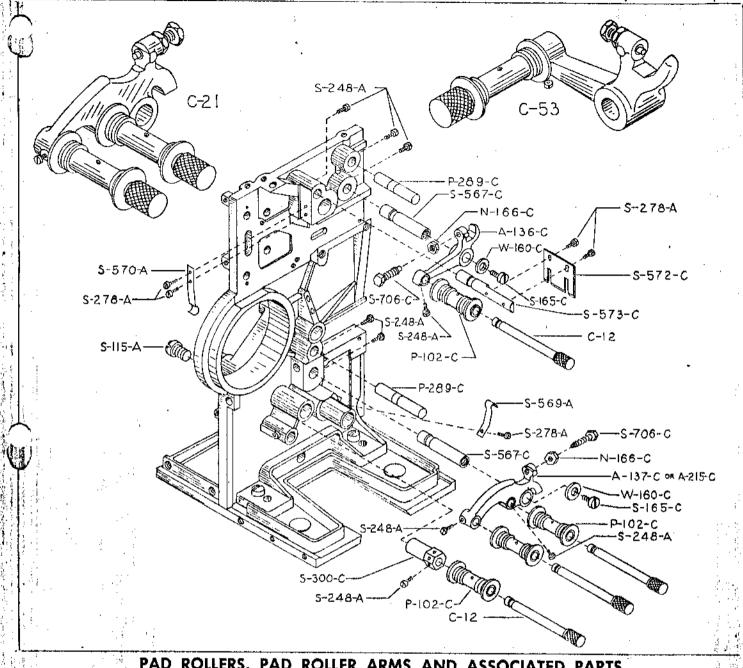
MAIN FRAME AND TRAP DOOR LEVER ASSEMBLY

Number	Description		PARTS
C-4 FILM TRA	P LEVER ASSEMBLY	Number	Description
S-102-E	Film trap door trip lever spring screw.	A-5	Main drive shaft oil tube
: 100.0	#*l #	A-6	Lower sprocket shaft oil tube
i-103-C	Film trap door trip lever.*	P-106-A	Base dowel pin
S-329-C	Film trap door trip lever spring	S-115-A	Center frame fastening screws
		S-118-A	Motor drive pinion shaft set screw
C-25 FILM TRA	FILM TRAP LEVER ASSEMBLY (NEW STYLE)		Film trap door trip lever pivot screw
		B-198-A	Center frame base
L-161-C	Film trap door trip lever.*	S-231-A	Base oil drain screws (3)
S-866-C	Film trap door trip lever spring	S-248-A	Oil tube clamp fastening screws (2)
S-873-C	Film trap door trip lever spring	A-88E-8	Oil tube clamp
	screw (2)	S-874-C	Film trap door trip lever pivot screw
PLEASE ORDER	BY NUMBER	7	*THESE PARTS ARE NOT SOLD SEPARATELY

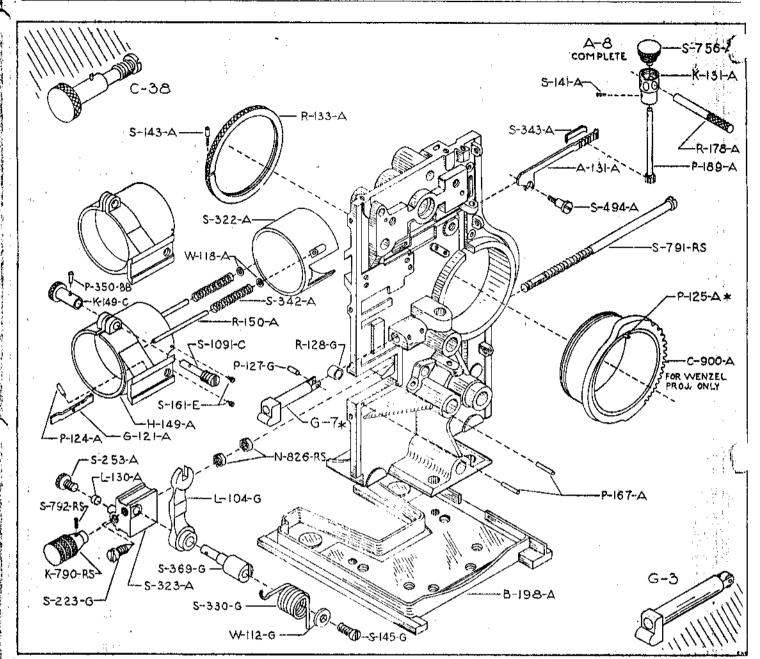


MAIN DRIVE SHAFTS AND GEARS

Number	Description	Number	Description	
A-1	HANDLE SHAFT AND COLLAR		MAIN DRIVE GEARS	#13 * 20
r e	P-115-A Handle shaft driving collar pin (2) C-126-A Main driving gear clutch C-189-A Handle shaft driving collar S-287-A Handle shaft	G-215-G G-308-G	Main drive gear for A-1 shaft Main drive gear, (R,C,A, style) for A-1 Main drive gear for A-30 shaft (R, C, A, Type) Main drive gear for A-30	
A-30	MAIN DRIVE SHAFT ASSEMBLY A-30-A Main drive shaft (only) W-321-G Main drive gear washer	S-209-G	PARTS Main drive gear retaining screw	-
	C-498-A Main drive shaft collar P-926-A Main gear driving pin S-927-A Gear driving pin stop screw S-1507-A Main drive shaft collar screw	B-198-A S-1152-D S-1152-D\	Center frame base Main drive shaft oil shield Main drive shaft oil shield (Wenzel Projector only)	

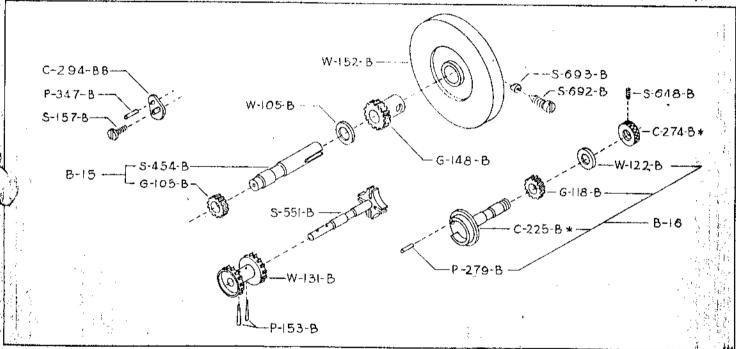


Number	Description PAD ROLLER			
- 1	PAD ROLLER STUD AND KNOB LOWER PAD ROLLER ARM COMPLETE C-12 — C-16 Pad roller stud & knob (2) P-102-C Pad roller (2) A-137-C — A-215-C Lower pad roller arm	ŗ	N S- S-	Pescription 165-C Pad raller arm stud washer screw -166-C Pad roller arm nut 248-A Pad roller stud and knob holding screw 567-C Pad roller arm stud -706-C Pad roller arm screw
	W-160-C Pad roller arm stud washer S-165-C Pad roller arm stud washer screw N-166-C Pad roller arm nut S-248-A Pad roller stud screw (2) S-567-C Pad roller arm stud S-706-C Pad roller arm screw	9	5-115-A 5-193-C 5-248-A 5-278-A P-289-C	PARTS Movietone stud fastening screw Sprocket roller arm pivot screw Stud holding screw Pad roller arm tension spring fasten'g screw Roller arm stop pin
	UPPER PAD ROLLER ARM COMPLETE C-12 Pad roller stud and knob P-102-C Pad roller A-136-C Upper pad roller arm W-160-C Pad roller arm stud washer E ORDER BY NUMBER	\$ 9 9 9	S-300-C S-569-A G-570-A G-572-C G-573-C	Movietone stud Lower sprocket roller arm spring Upper sprocket roller arm spring Upper and lower sprocket film stripper Upper and lower sprocket film stripper stud *THESE PARTS ARE NOT SOLD SEPARATELY
FLEMJI	· ·	9		THESE PARIS ARE NOT SOLD SEPARATELY



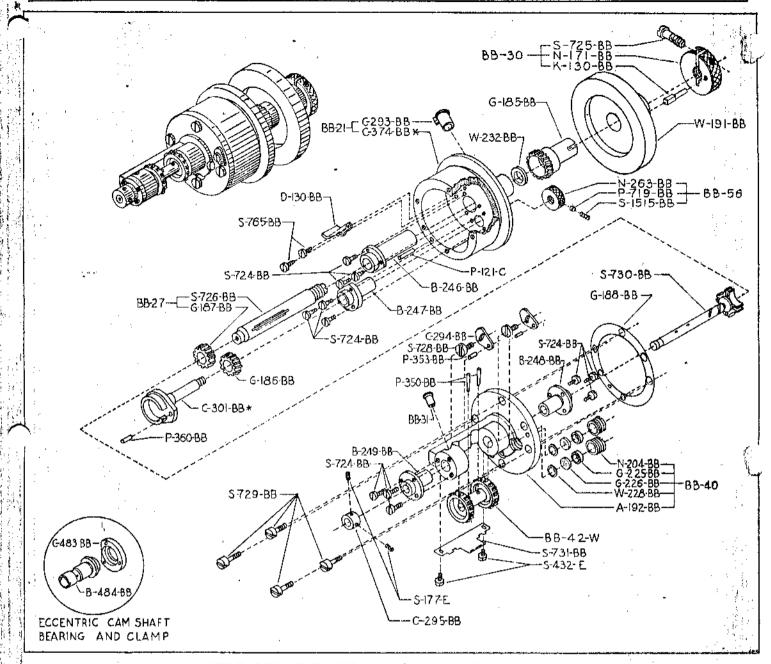
¢		FRAMING AND	FOCUSING	G DEVIC	ES	
Number		Description	Number	•	Description	
G-3	FRAMING	SLIDE ASSEMBLY		S-161-E	Projecting lens holder slide stop	<i></i>
:	G-7	Framing arm and shoe assembly *			screw (2)	٠.
	P-127-G			S-322-A	Projecting lens holder slide	14
:	R-128-G	Framing slide arm roller		S-342-A	Projecting lens holder slide guide spring (2)	rc
A-4	PROJECTO	R LENS HOLDER AND SLIDE		S-494-A	Focusing rack retaining screw	: "-
	C-38	Lens holder clamp knob and screw			ARM AND SHOE ASSEMBLY	1
		assembly		A-110-G	Framing arm *	
	W-118-A	Projector lens holder slide guide rod		S-312-G	Framing arm shoe *	
		washer (2)	A-8	FOCUSING	PINION KNOB	
	P-124-A	Focusing gib pin		K-131-A	Focusing pinion knob	,
	H-149-A	Projecting lens holder		S-141-A	Focusing pinion knob set screw	
	R-150-A	Projecting lens holder slide guide		R-178-A	Focusing pinion rod	
		rod (2)		S-756-A	Focusing pinion screw	

: ⁽¹)	Number	• •	Description		Number	Description	100
- <u>}</u> ,			ADJUSTING ASSE	MBLY	L-130-A	Shutter adjusting slide lock screw b	rase nija
<		K-790-RS	Shutter adjusting	screw knob	A-131-A	Focusing rack arm	ross ping
¦ -		S-791-RS	Shutter adjusting	screw	R-133-A	Framing cam adjusting ring	
1	`	S-792-RS		knob set screw	S-143-A	Framing cam adjusting ring screw	1 :
		N-826-RS	Nut for shutter a	djusting screw (2)	\$-145-G	Shutter adjusting slide lever stud	spring
		CLAMP 1 K-149-C	KNOB AND SCREW Clamp knob	FOR LENS ALIGNER	HW-149-A	retaining screw Projecting lens holder for oversize l	ens
. jj.		P-350-BB			P-167-A	Shutter adjusting slide stop pin (2)	
i i		S-1091-C			P-189-A	Focusing pinion	
		3-1071-0	Clump knob scre	w	B-198-A	Center frame base	
	:		PARTS	~	S-223-G	Shutter adjusting slide lever stud se	t screw
۳.			=		\$-253-A	Shutter adjusting slide lock screw	
>1	104-C		tter adjusting slide l		S-323-A	Shutter adjusting slide	
۱ ا از	W-112-		ter adjusting slide l	ever retaining	S-330-G	Shutter adjusting slide lever spring	
MO.			ng washer		S-343-A	Rack arm friction spring	
	G-121-		ising slide gib		S-369-G	Shutter adjusting lever stud	:
' . F	P-125-A	A Fran	ning cam locating p	in *	C-900-A	Framing cam (for Wenzel Projector	only) 🚁



SINGLE BEARING INTERMITTENT PARTS

Numbe		Number Description	
B-11	STAR WHEEL AND INTERMITTENT SPROCKET	B-16 STAR WHEEL CAM ASSEMBLY COMPLETE	
riginal Cignol	W-131-B Intermittent sprocket hardened	B-19 Cam shaft collar and screw	ا: ا
l de la company	P-153-B Intermittent sprocket taper pin (2)	G-118-B Star wheel cam gear	i,
	S-551-B Star wheel and shaft	W-122-B Star wheel cam washer	
		C-225-B Star wheel cam *	ļ. ,
B-14	FLYWHEEL AND GEAR ASSEMBLY	P-279-B Star wheel cam pin	
	G-148-B Flywheel gear (includes \$-692-B and	B-19 CAM SHAFT COLLAR AND SCREW	
	S-693-B)	C-274-B Cam collar *	1
	W-152-B Flywheel	S-648-B Cam collar shaft screw	ķ
77 .	S-692-B Flywheel set screw (new style)	DADTO	•
	S-693-B Flywheel set screw shoe	PARTS	
	· · · · · · · · · · · · · · · · · · ·	W-105-B Flywheel washer	
_B-15	FLYWHEEL SHAFT AND GEAR ASSEMBLY	S-125-B Eccentric bushing screw (2)	
7 -	G-105-B Flywheel shaft gear	S-157-B Intermittent case cover lock screw (2)	
	and the second of the second o	C-294-BB Intermittent case cover clamp (2)	
	S-454-B Flywheel shaft	P-347-B Intermittent case cover nin (2)	



DOUBLE BEARING INTERMITTENT MOVEMENTS FOR "ACE" SIMPLEX AND KAPLAN PROJECTORS

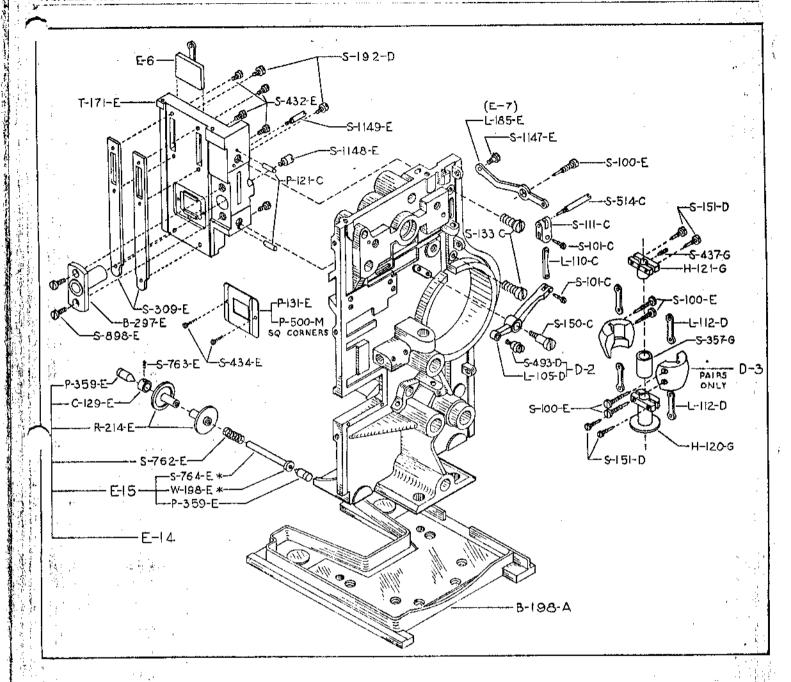
Number		Description	Number		Description	n Der State State
"BB" BB-21	COMP	ARING INTERMITTENT MOVEMENT LETE, "BB" ASSEMBLIES ENT CASE ASSEMBLY Intermittent adjusting pivot Intermittent oil cup Intermittent case *		B-249-BB C-295-BB P-353-BB S-432-E S-724-BB S-731-BB	Star wheel shaft outer bearing (oilite) Star wheel shaft collar Case retaining clamp pivot (2) Stripper screw (2) Bearing screw (6) Intermittent film stripper	
BB-22	INTERMITTE ASSEMBL' 8B-40	ENT CASE COVER AND BEARING	BB-26		EL SHAFT AND SPROCKET ASSEME Intermittent sprocket hardened a ground Intermittent sprocket pin (2) Star wheel and shaft	
PLEASE	ORDER BY	NUMBER	12	*THESE	PARTS ARE NOT SOLD SEPARATE	ELY

DOUBLE BEARING INTERMITTENT MOVEMENTS FOR "ACE" SIMPLEX AND KAPLAN PROJECTORS

Number		Description	Number		Description
ВВ-27	FLY WHEEL G-187-BB S-726-BB	SHAFT AND GEAR ASSEMBLY Fly wheel shaft gear Fly wheel shaft	BB-52	INTERMITTE (includes B B-323-BB B-482-BB	ENT CASE COVER AND BEARINGS B-40) Star wheel shaft inner bearing Star wheel shaft outer bearing
BB-28	FLY WHEE G-185-BB W-191-BB	L AND GEAR ASSEMBLY Fly wheel gear Fly wheel		C-295-BB S-177-E S-432-E	Star wheel shaft collar Collar set screw (2) Stripper screw (2)
BB-29	FLY WHEE N-171-BB S-725-BB	L LOCK NUT AND SCREW Fly wheel lock nut Fly wheel lock nut screw	BW	S-724-BB S-731-BB	Bearing screw (6) Film Stripper
BB-30		L LOCK NUT ASSEMBLY Fly wheel lock nut and screw Fly wheel lock key	BB-56	N-263-BB P-719-BB	FT ADJUSTING NUT ASSEMBLY Cam retaining lock nut Cam retaining nut stop lock Cam retaining nut lock screw
BB-31 BB-38		ARING OIL CUP COMPLETE			"BB" PARTS
	BB-56 G-186-BB C-301-BB P-360-BB	Cam shaft adjusting nut assembly Cam gear Intermittent cam * Cam pin	W-227- D-130-8 G-188-8 G-241-8	BB Oil def BB Oil gas	
BB-40	OIL TIGHT BB-31 A-192-BB N-204-BB G-225-BB G-226-BB W-228-BB	•	B-246-B B-247-B C-294-B B-484-B S-724-B S-728-B S-729-B	Cam shall Case reads Cam shall Cam shall Bearing B Case clieb	eel shaft bearing naft bearing staining clamp (2) naft bearing with C-483-BB clamp g screw amp screw (2) over screw (4)
	W-232-BB	Fly wheel gear oil retaining washer	S-765-B	B Oil def	lector screw (2)



"BB" INTERMITTENT



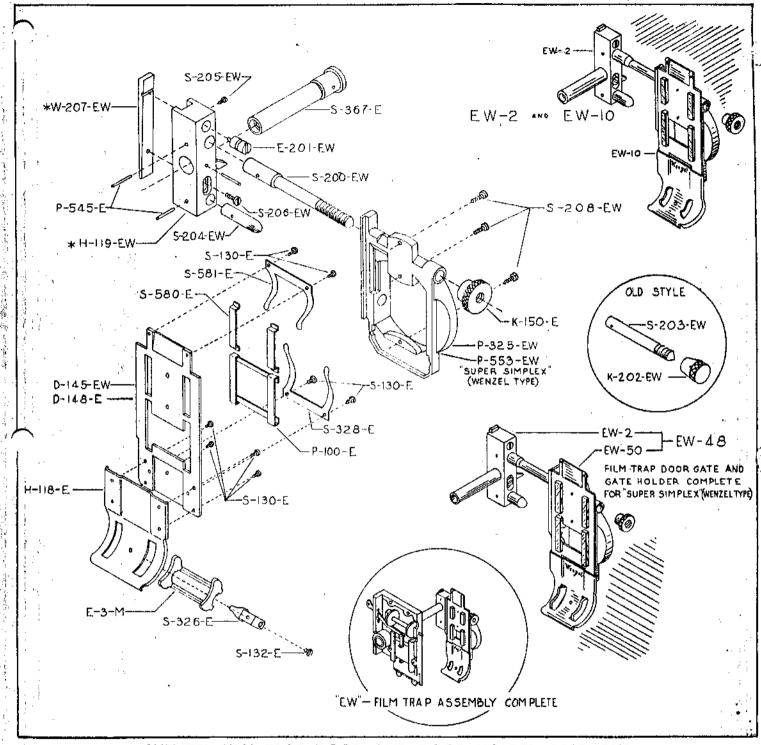
FILM TRAP ASSEMBLY AND AUTOMATIC FIRE SHUTTER DEVICES

"E" FILM TRAP ASSEMBLY COMPLETE (includes E-2 & E-10)
"EW" FILM TRAP ASSEMBLY COMPLETE, SLIP-IN TYPE (includes EW-2 & EW-10)

Number	Description	Number	Description
E-6 E-7	Automatic fire shutter assembly Automatic fire shutter lift lever	S-309-E B-297 <i>-</i> E	Film trap shoe (2) Film trap bushing
E-8 E-14	Automatic fire shutter and lever assembly Lateral guide roller assembly	S-432-E	Film trap shoe screw (6)
-^ 171-E	Cast iron film trap for stationary plate and bushing assembly	S-898-E S-1148-E	Film trap bushing fastening screw (2) Automatic fire shutter stop screw
\$-192-D	Lateral guide roller pivot retaining screw (2)	S-1149-E	Automatic fire shutter lift lever stop screw

FILM TRAP ASSEMBLY AND AUTOMATIC FIRE SHUTTER DEVICES

Number	Description	Number Description
E-6	AUTOMATIC FIRE SHUTTER ASSEMBLY	PARTS
E-7	AUTOMATIC FIRE SHUTTER LIFT LEVER	P-121-C Film trap locating pin (2) P-131-E Aperture plate for (E-16 trap)
E-8	AUTOMATIC FIRE SHUTTER AND LEVER	S-133-C Film trap fastening screw (2) S-434-E Aperture plate retaining screw (2) P-500-M Aperture plate
	E-6 Automatic fire shutter assembly	AUTOMATIC FIRE SHUTTER DEVICES
	L-185-E Automatic fire shutter lift lever	D-2 GOVERNOR LIFT LEVER ASSEMBLY
<i>.</i>	S-1147-E Automatic fire shutter lift link retaining screw	S-493-D Governor lift lever
E-14	LATERAL GUIDE ROLLER ASSEMBLY	D-3 GOVERNOR WEIGHT AND LINKS ASSEMBLY
·	E-15 Lateral guide roller shaft and wash	(In Pairs Only) her S-100-E Governor weight link screw (4) L-112-D Governor weight link (2)
1 2	C-129-E Lateral guide roller shaft collar	W-126-D Governor weights (sold in matched pair
\	R-214-E Lateral guide roller (2)	only) *
٠.١	S-762-E Guide roller spring	C-9 GOVERNOR LIFT LEVER LINK ASSEMBLY
.*	S-763-E Lateral guide roller shaft collar screv	L-110-C Governor lift lever link L-111-C Governor lift lever connecting link S-101-C Governor lift lever connecting link screy
E-15	LATERAL GUIDE ROLLER SHAFT AND WASHER ASSEMBLY	PARTS
	W-198-E Guide roller spring retaining washer	
	P-359-E Guide roller pivot (2)	or soft) H-121-G Governor upper link holder
	S-764-E Lateral guide roller shaft *	S-150-C Governor lift lever pivot screw S-151-D Governor link holder screw (4)
T-172-E	CAST IRON FILM TRAP FOR SLIDE IN TYPE ASSEMBLY	B-198-A Center frame base S-357-G Governor weight stop S-437-G Upper governor link holder set screw S-514-C Automatic fire shutter lifting stud
T-171-E	CAST IRON FILM TRAP FOR STATIONARY PLAT	ATE PARTS
:	S-100-E Automatic fire shutter lift lever pivo	S-134-E Film trap door holding screw
	L-185-E Automatic fire shutter lift lever	S-310-E Film trap door shoe left (old style trap gate) S-311-E Film trap door shoe left (old style trap gate)
_	8-297-E Film trap bushing	S-327-E Door holder spring S-792-D Fire shutter stop screw
	S-898-E Film trap bushing fastening screw (2	•
PLEASE	ORDER BY NUMBER	15 *THESE PARTS ARE NOT SOID SEPARATELY

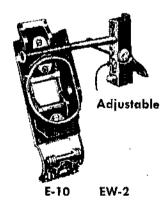


WENZEL FILM TRAP DOOR AND DOOR HOLDER ASSEMBLY "EW" WENZEL SLIP IN TYPE TRAP AND GATE ASSEMBLY "EW" SUB-ASSEMBLIES

Number		Description		Number	Description		•	
EW-2		DER ASSEMBLY		S-205-EV	V Screw to lock ecce	intric		
		Door holder *		\$-206-EV	W Screw to lock wed	ige		
		Eccentric for wedge a Knob for upper gate s		W-207-E	W Wedge for door	holder	adjustment *	ļ.
		Upper stud for gate	,,,,,,,,,,,,,,,,,,,,,,,,,,,,,,,,,,,,,,,	S-367-E	Door holder stud		•	i (
	\$-204-EW	Lower stud for gate		P-545-É	Stud pin (3)			. `
PLEAS	E ORDER BY	NUMBER	16	*TH	ESE PARTS ARE NO	SOLD	SEPARATELY	•

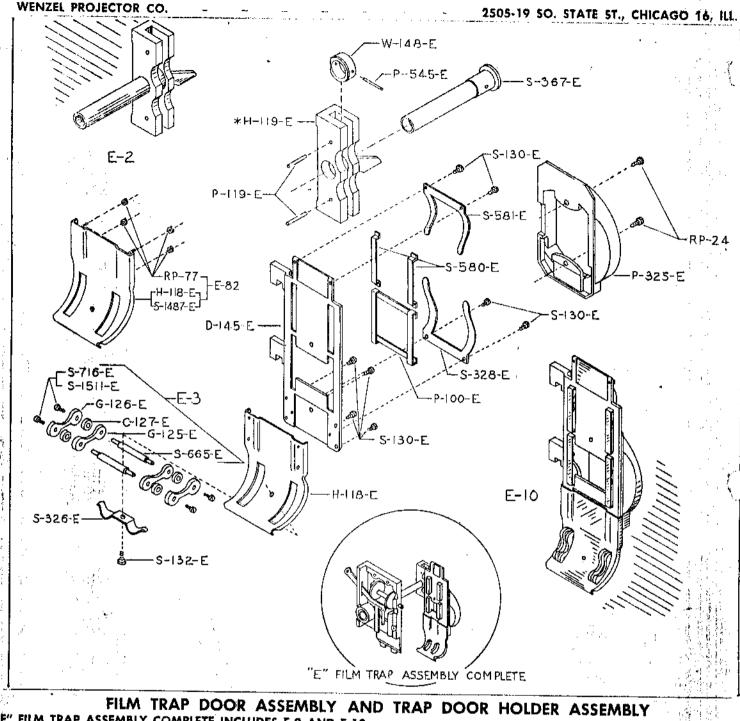
WENZEL FILM TRAP DOOR AND DOOR HOLDER ASSEMBLY

Number		[*] . Description	Number		Description	
EW-10	DOUBLE T	ENSION SLIP IN TYPE FILM TRAP DOOR		K-150-E	Knob for upper gate stud	
	ASSEMBLY			S-200-EW	Upper stud for gate	1.
	E-3-M	Film guide (one piece) or E-3 (specify)		S-204-EW	Lower stud for gate	
	P-100-E	Film trap door pad		S-205-EW	Screw to lack eccentric	
	H-118-E	Film guide holder		S-206-EW	Screw to lock wedge	
	S-130-E	Film guide holder screw (8)		W-207-EW	Wedge for door holder adjustme	ent *
	S-132-E	Film guide spring fastening screw		S-367-E	Door holder stud	
· · ·	D-148-E D-145-EW	Eilm tran door		P-545-E	Stud pin (3)	
) }	\$-208-EW	Film protector screw (3)	EW-50	DOUBLE TO	ENSION SLIP IN TYPE FILM TRAP	DOOR
	P-325-EW	Film protector		E-3-M	Film guide or E-3 (specify)	
	S-326-E	Film guide retaining spring		P-100-E	Film trap door pad	
	S-328-E	Film trap door pad spring		H-118-E	Film guide holder	
! ;	S-580-E	Double tension film trap door shoe (2)		S-130-E	Film guide holder screw (8)	()
: : !	S-581-E	Double tension film trap door shoe		S-132-E	Film guide spring fastening scre	w
		spring		D-148-E	Film trap door	
				S-208-EW	Film protector screw (3)	
EW-48		PE FILM TRAP DOOR GATE AND GATE		P-553-EW	Film protector	
.		OMPLETE FOR SUPER SIMPLEX		S-326-E	Film guide retaining spring	
.)	(WENZEL 3			S-328-E	Film trap door pad spring	
EW-2		LDER ASSEMBLY		S-580-E	Double tension film trap door sh	oe (2)
	H-119-EW	Door holder*		S-581-E	Double tension film trap door si	
₹ . ' .						



E-201-EW Eccentric for wedge assembly

spring



E" FILM TRAP ASSEMBLY COMPLETE INCLUDES E-2 AND E-10 **RP-24** FILM TRAP DOOR HOLDER AND STUD ASSEMBLY

H-119-E Door holder *

Door holder pin (2) P-119-E

W-148-E Film trap door holder stud spacer

Film trap door holder stud S-367-E

Film trap door holder stud retaining pin

INTERMITTENT FILM GUIDE ASSEMBLY

G-125-E Intermittent film guide (inside) (2)

Intermittent film guide (outside) (2) G-126-E

C-127-E Intermittent film guide distance collar (4)

Intermittent film guide stud (2)

S-716-E-S-1511-E Intermittent film guide screw (4)

E-10 DOUBLE TENSION FILM TRAP DOOR ASSEMBLY

(Includes E-3)

PLEASE ORDER BY NUMBER

Film protector fastening screw (2)

P-100-E Film trap door pad

H-118-E Film guide holder

S-130-E Film guide holder screw (8)

S-132-E Film guide retaining spring screw

Film trap door D-145-E

P-325-E

S-326-E

Film trap door pad spring 5-328-E

Double tension film trap door shoe (2) S-580-E

S-581-E Double tension film trap door shoe spring E-82 FILM GUIDE HOLDER ASSEMBLY

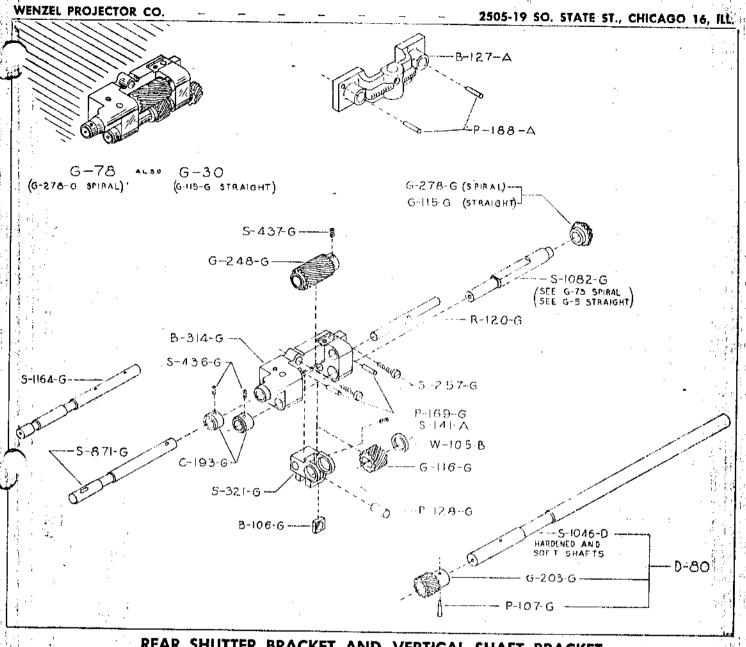
H-118-E Removable door film gulde holder *

Removable door guide holder nut (4) RP-77

S-1487-E Rmovable door guide holder screw (4) *

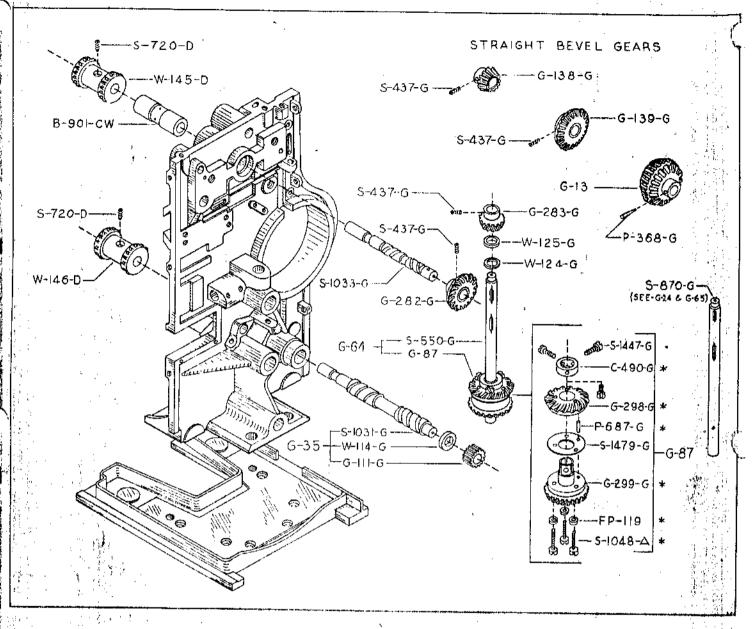
*THESE PARTS ARE NOT SOLD SEPARATELY

18



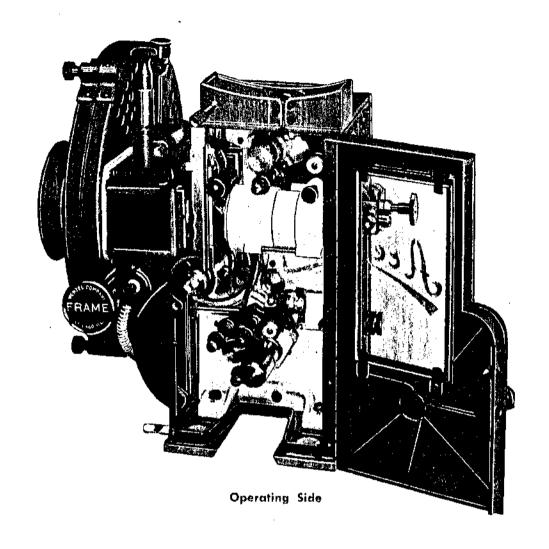
REAR SHUTTER BRACKET AND VERTICAL SHAFT BRACKET

14011100		Description		Number		Description	9.0
* G-4	AND G-5	(See Page 24)		W-1	05-B	Spiral driving many shall	15 4 0 7 15 15 15
G-30	SHUTTER	GEAR BRACKET (straight bevel gear		G-1	16-G	Shutter drive gear	
	type) (inc	ludes G-4 and G-5)		R-1:	20-G	Framing slide gulde rod	
	W-105-G	Shutter driving gear shaft collar		C-19	93-G	Shutter shaft collar	1
94 N	G-116-G	Shutter drive gear		G-2	48-G	Shutter shaft spiral gear	
	R-120-G	Framing slide guide rod		B-3	14-G	Shutter gear bracket	
7	C-193-G	Shutter shaft collar		S-43	36-G	Shutter shaft collar set screw	
	G-248-G	Shutter shaft spiral gear		S-43	37-G	Shutter shaft spiral gear set screw	
	B-314-G	Shutter gear bracket		S-87	71-G	Shutter shaft (rear)	
	\$1436-G	Shaft collar set screw		D.RO SHI	TTED C	HAFT AND GEAR	
gr A	\$-437-G	Shutter shaft spiral gear set screw)7-G		
	S-871-G	Shutter shaft (rear)			03-G	Shutter gear pin Shutter shaft gear	. : !
G-73	SPIRAL BI	EVEL GEAR AND SHAFT ASSEMBLY			03-G 046-D		
<i>-</i>	C-193-G	Spiral bevel gear shaft collar		3*10	740-D	Shutter shaft (specify hard or soft) PARTS	
	G-278-G	Spiral bevel gear		B-127-A	Vartia	al shaft bracket	
	S-436-G	Shaft collar set screw		P-169-G			
_ _	5-1082-G	Bevel gear drive shaft			Shorte Valle	er gear bracket dowel pin	
G-78	SHUTTER	GEAR BRACKET (spiral bevel gear type)			vertic	al shaft bracket pin	
	Uncludes	G-4 and G-73)		S-257-G	Shutte	er gear bracket fastening screw (2)	
DIFA				5-1164-G	Shutte	er shaft for (rear shutter)	
FLEA:	E OKUEK	BY NUMBER	19		*THE	SE PARTS ARE NOT SOLD SEPARATE	ELV .



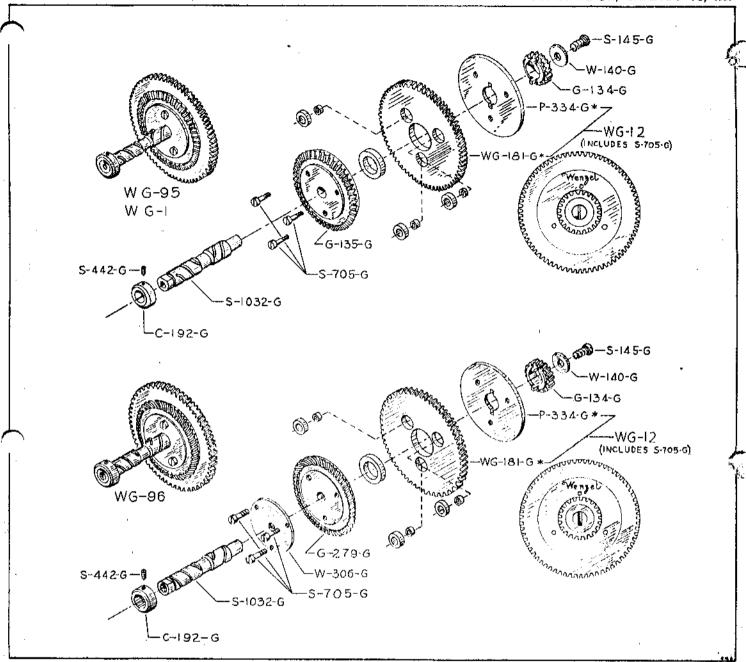
SPROCKET DRIVING GEARS WITH SHAFTS AND SPROCKETS

Number	Description	Number	Description
G-13	STRAIGHT FORMICA DOUBLE BEVEL GEAR AND PIN	G-24	STRAIGHT DOUBLE BEVEL GEAR AND SHAFT
	P-368-G Straight bevel gear pin		G-13 Straight double bevel gear P-368-G Straight double bevel gear taper pin S-870-G Vertical shaft
G-15	STRAIGHT FORMICA DOUBLE BEVEL GEAR AND VERTICAL SHAFT ASSEMBLED	G-35	LOWER SPROCKET SHAFT AND GEAR G-111-G Lower sprocket shaft gear (Formica)
• · · · · · · · · · · · · · · · · ·	G-13 Straight formica double bevel gear S-550-G Vertical shaft		W-114-G Lower sprocket shaft washer S-1031-G Lower sprocket shaft S-1031-G Over size .001 .002 .003 .004 .005
PLEASE	ORDER BY NUMBER	20	*THESE PARTS ARE NOT COUR SERABATELY

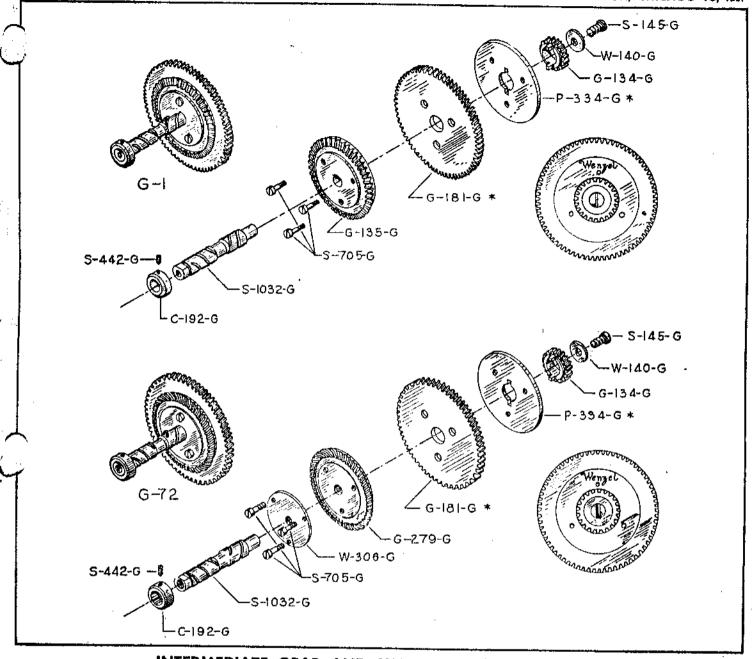


SPROCKET DRIVING GEARS WITH SHAFTS AND SPROCKETS

Number		Description	Number	Description
G-64	SPIRAL D	OUBLE BEVEL GEAR AND SHAFT	5-1 5-1	1048-A Double bevel gear fastening screw (3) 1447-G Double bevel gear clamp collar screw
	G-87 S-550-G	Spiral bevel gear and clamp Vertical shaft	S-	1479-G Double bevel gear shim
G-65	SPIRAL D	DUBLE BEVEL GEAR AND SHAFT		PARTS
	ASSEMBL		W-124-G	Vertical shaft washer (lower094)
	G-87	Spiral double bevel gear and clamp	W-125-G	Vertical shaft washer (upper0625)
		assembly	G-138-G	Vertical shaft top straight bevel gear (No. 3)
	S-870-G	Vertical shaft	G-139-G	Upper sprocket shaft straight bevel gear
G-87		OUBLE BEVEL GEAR AND CLAMP	W-145-D	
	ASSEMBL	-	W-146-D	
	G-298-G	Vertical shaft driving spiral bevel	B-262-G	Vertical shaft replacement bearing
		gear *	G-282-G	Upper sprocket shaft spiral bevel gear
	G-299-G	Vertical shaft driven spiral bevel	G-283-G	
		gear *	S-437-G	Bevel gear set screw
	FP-119	Double bevel gear fastening screw	S-720-D	Upper and lower sprocket set screw
		washer *	B-901-CW	Upper sprocket shaft bushing, hardened
	C-490-G	Double bevel gear clamp collar*	S-1033-G	Upper sprocket shaft (regular)
	P-687-G	Double bevel gear locating dowel pin *		Over size .001 .002 .003 .004 .005
		4		

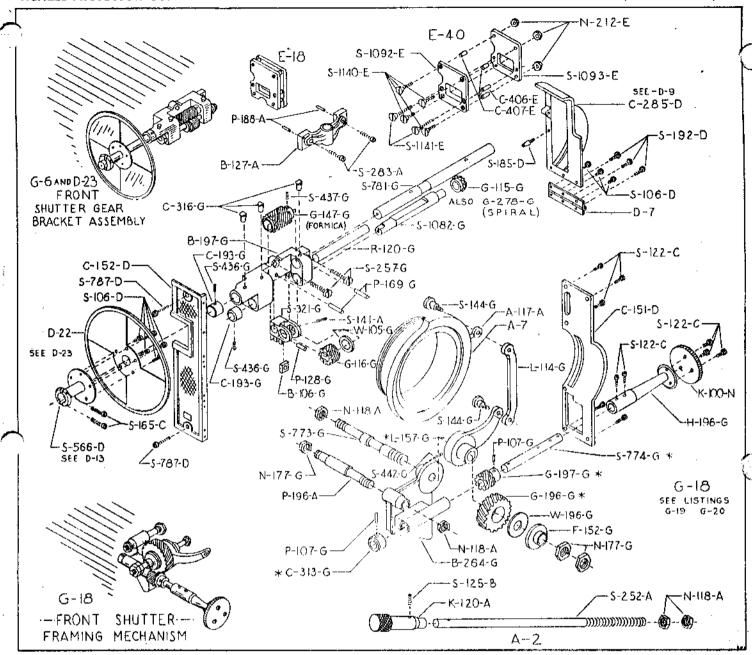


Number WG-12	SHOCK PRO	MEDIATE GEARS AND SHAFT Description DOF INTERMEDIATE GEAR AND PLATE	(Straight Number	bevel ge 5-1032-G	ar shock proof type) Description Intermediate shaft
		Shock proof intermediate gear * Intermediate gear plate *	WG-96		OOF INTERMEDIATE GEAR AND
WG-95	S-705-G	Intermediate gear screw (3) OOF INTERMEDIATE GEAR AND		WG-12	Shock proof intermediate gear and plate assembly
	SHAFT (stre	ight bevel type)		G-134-G	Intermediate small steel gear (No.1)
•	WG-12	Shock proof intermediate gear and plate assembly		W-140-G S-145-G	Intermediate gear retaining washer Intermediate gear washer screw
	G-134-G	Intermediate small steel gear (No. 1)		C-192-G	Intermediate shaft gear collar
	G-135-G	Intermediate straight bevel gear		G-279-G	Intermediate spiral bevel gear
,	W-140-G	Intermediate gear retaining washer		W-306-G	Intermediate spiral gear spacer
	S-145-G	Intermediate gear washer screw		S-442-G	Intermediate shaft collar set screw
	C-192-G	Intermediate shaft gear collar		S-1032-G	Intermediate shaft
3	S-442-G	Intermediate shaft collar set screw		\$-1032-G	Over size .001 .002 .003 .004 .005
PLEASE	ORDER BY	NUMBER	22	*THESE	PARTS ARE NOT SOLD SEPARATELY



INTERMEDIATE GEAR AND SHAFT (straight bevel type)

Number G-1	Description INTERMEDIATE GEAR AND	SHAFT Number		Description DIATE GEAR AND SHAFT (SPIRAL BEVEL)
		diate gear & plate assy. all steel gear (No. 1) aight bevel gear ar retaining washer ar washer screw ft gear collar ft collar set screw	G-12 G-134-G W-140-G S-145-G C-192-G G-279-G	Formica intermediate gear & plate assy. Intermediate small steel gear No. 1 Intermediate gear retaining washer Intermediate gear washer screw Intermediate shaft gear collar Intermediate spiral bevel gear Intermediate spiral bevel gear spacer
G-12	FORMICA INTERMEDIATE	GEAR & PLATE ASS'Y.		plate
\sim	G-181-G Formica intermed		S-442-G	Intermediate shaft collar set screw
	P-334-G Intermediate gea		5-1032-G	Intermediate shaft
	S-705-G Intermediate gea	r screw (3)	S-1032-G	Over size .001 .002 .003 .004 .005
DIEAC				



PARTS FOR FRONT SHUTTER MECHANISMS

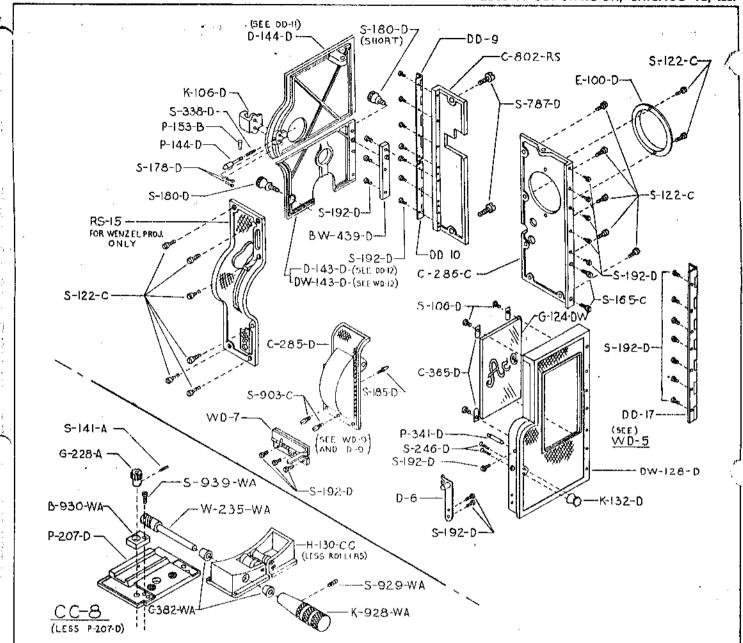
Numb	r Description	Numbe)T	Description	
A-2	SHUTTER ADJUSTING SCREW AND KNOB ASSEMBLY K-120-A Shutter adjusting screw knob S-125-B Shutter adjusting screw knob set screw S-252-A Shutter adjusting screw	G-6	G-4 G-5	GEAR BRACKET ASSEMBLY Framing slide and block assembly Bevel gear and shaft assembly Shutter driving gear with broached hole	e
G-4	FRAMING SLIDE AND BLOCK ASSEMBLY B-106-G Framing slide lever block P-128-G Framing slide lever pin S-321-G Framing slide		C-316-G G-147-G	Shutter gear bracket and oil cups Oil cups (3) Spiral gear (formica) Framing slide guide rod	
G-5	BEVEL GEAR AND SHAFT ASSEMBLY G-115-G Bevel gear C-193-G Bevel gear collar S-436-G Shaft collar set screw S-1082-G Bevel gear drive shaft		S-141-A S-437-G S-781-G	Framing slide set screw Shutter spiral gear set screw Front shutter shaft Spiral drive gear shaft washer	7

PLEASE ORDER BY NUMBER

*THESE PARTS ARE NOT SOLD SEPARATELY

PARTS FOR FRONT SHUTTER MECHANISMS

F 3		TAKIS TOK TROM	J. 10	*******	MILCHAIN	1131413
Number		Description		Number		Description
-A-7	FRAMING	CAM, ARM, AND PIN ASSEMBLY		G-19	FRAMING AND COL	MECHANISM DRIVING SHAFT GEAR
D-7	RIGHT DR	UM COVER HINGE ASSEMBLY			P-107-G	Taper pin (2)
D-9	FILMSIDE	DRUM COVER ASSEMBLY			G-197-G	Framing mechanism driving shaft
					C-313-G	Framing driving shaft collar *
•	S-106-D	Hinge screw (3)			S-774-G	Framing mechanism driving shaft*
	S-185-D	Lockstop screw		G-20		LEVER AND GEAR
	C-285-D	Film side drum cover			L-157-G G-196-G	Framing lever* Framing lever gear*
D-13	SHUTTER	SPIDER ASSEMBLY		E-40	FILM TRAP	ASBESTOS HEAT SHIELD
	S-165-C	Shutter spider screw (2)			N-212-E	Heat shield screw nut (4)
	S-566-D	Shutter spider *			C-406-E	Heat shield fastening screw spacer
	3-30 0-D	Shuffer spider			C-407-E	collar (2) Heat shield spacer collar (4)
D-22	TWO WIN	G OPAQUE SHUTTER (REGULAR)			5-1092-E	Rear heat shield
		, , , , , , , , , , , , , , , , , , ,			S-1093-E	Front heat shield
D-23	TWO WIN	G SHUTTER AND SPIDER ASSEMBLY			S-1140-E	Heat shield spacer screw (4)
	D-13	Shutter spider assembly			5-1141-E	Heat shield fastening screw (2)
	D-22	Two wing opaque shutter		R-15	G-180-R	PERTURE LIGHT SHIELD
' 3	S-106-D	Shutter screw (5)			N-135-W	Double aperture light shield glass (2) Double aperture light shield nut (2)
	3.100.0	Shorter screw (3)			S-427-U	Double aperture light shield screw (2)
-18	HEAT SHI	ELD, OLD STYLE (with out out for old			5-700-R	Double aperture light shield only
سنست		back drum cover latch knob)			S-755-R	Dauble aperture light shield spring
	N-132-U	Heat shield nut (4)		G-136	-R APERTUI	RE LIGHT SHIELD GLASS FOR R-8
	S-651-E	Film trap back heat shield				PARTS
	S-652-E	Film trap front heat shield		W-106	-G Framir	ng handle friction washer
	S-653-E	Heat shield screws and spacers (6)		1.114-0		framing connecting link
•		·		N-118-	A Picture	framing handle pivot nut
G-18	FRAMING	MECHANISM (new style)		S-122-		fastening screw
	G-19	Framing mechanism driving shaft and		N-123- B-127-	•	ing screw lock nut al shaft bracket
		collar		5-144-		framing link screw
	G-20	Framing lever and gear		5-142-		framing lever pivot screw
	K-100-N	Framing mechanism fibre knob		C-151-		ide back cover (for front shutter only)
	5-122-C	Framing mechanism screw (5)		C-152- P-169-		ide front cover r gear bracket dowel pin
۱٠.	F-152-G	Framing lever gear friction flange		P-188-		sl shaft bracket dowel pin
	H-196-G	Framing mechanism handle		S-192-		over hinge fastening screw (3)
	W-196-G	Framing lever gear friction washer		C-193- P-196-		r shaft collar framing handle pivot
	N-177-G	Framing lever gear friction adjusting		5-222-		framing link screw
	14-177-0	nut (2)		5-223-		framing connecting link screw
	B-264-G	Framing mechanism support bracket		S-257-		gear bracket screw
$\overline{}$	S-442-G	Framing mechanism set screw		S-283-		al shaft bracket screw collar set screw
	\$-773-G	Framing lever pivot stud		S-436-0 S-787-		ollar set screw ide front cover screw
	J-//J-U	craming lever pivor stod		G-7 07 -		
DIEACI	OPDER R	Y NUMBER	25		*THES	E PARTS ARE NOT SOLD SEPARATELY



PROJECTOR COVERS AND UPPER MAGAZINE ROLLER HOLDER FOCUSING DEVICE

Numbe		Description	Number	Description
WD-5	D-6 DD-17 DW-128-D K-132-D S-192-D S-246-D	ONE PIECE DOOR ASSEMBLY Film side door lock spring and button Film side door hinge assembly Film side one piece door Film side door knob Cover linkage locking pin fastening screw and D-ŏ fastening screw (2) Film side door hinge screw (7) Film side door knob fastening screw (2) Cover linkage locking pin DRUM COVER FINGER ACTION HINGE Hinge fastening screw (3)	CC-8	UPPER MAGAZINE ROLLER HOLDER AND FOCUSING DEVICE (Wenzel "Ace" projector only) H-130-CC Upper magazine roller holder S-141-A Focusing gear set screw G-228-A Focusing gear W-235-WA Worm shaft for facusing device C-382-WA Adjusting knob collars (2) K-928-WA K-928-WA Focusing knob set screw S-930-WA Focusing gear holding bracket fastening screw
PLEA	SE ORDER B	- · · · · · · · · · · · · · · · · · · ·	26	*THESE PARTS ARE NOT SOLD SEPARATELY

OR COVERS AND UPPER MAGAZINE ROLLER HOLDER FOCUSING DEVICE

2	, P	ROJECTO
· .	Number	
	DD-9	GEAR SIDE
	WD-9	FILM SIDE
		WD-7
		S-185-D
		C-285-D
	•	S-903-C
	DD-10	GEAR SID
	DD-11	GEAR SID
		DD-9

Description

E UPPER DOOR HINGE ASSEMBLY

DRUM COVER, SLIP IN TYPE ASSEMBLY

WD-7	Film side drum cover finger action cover releasing hinge
S-185-D	Film side drum cover spring lock screw

Film side drum cover

Film side drum cover locating screw

DE LOWER DOOR HINGE ASSEMBLY

E UPPER DOOR AND KNOB ASSEMBLY

DD-9	Gear side upper door hinge assembly
K-106-D	Gear side upper door knob
D-144-D	Gear side upper door
P-144-D	Gear side upper door lock pin
P-153-B	Gear side upper door lock pin retainer
S-178-D	Gear side upper door knob fastening screw (2)
\$-192-D	Gear side upper door hinge screw (4)
S-338-D	Gear side upper door lock pin spring

DD-12 GEAR SIDE LOWER DOOR ASSEMBLY

DD-10	Gear side lower door hinge assembly	
D-143-D	Gear side lower door	

Gear side lower door hinge screw (3) S-192-D

Number

Description

WD-12 GEAR SIDE LOWER DOOR COMPLETE WITH BRACKET AND HOLDING SCREW

DW-143-D Gear side lower door for bracket

(short) Gear side lower door holding S-180-D

Gear side lower door bracket fast-

ening screw (3)

BW-439-D Gear side lower door holding bracket


RS-15 GEAR SIDE BACK COVER (Wenzel projector only)


DD-17 FILM SIDE DOOR HINGE

S-192-D

PARTS

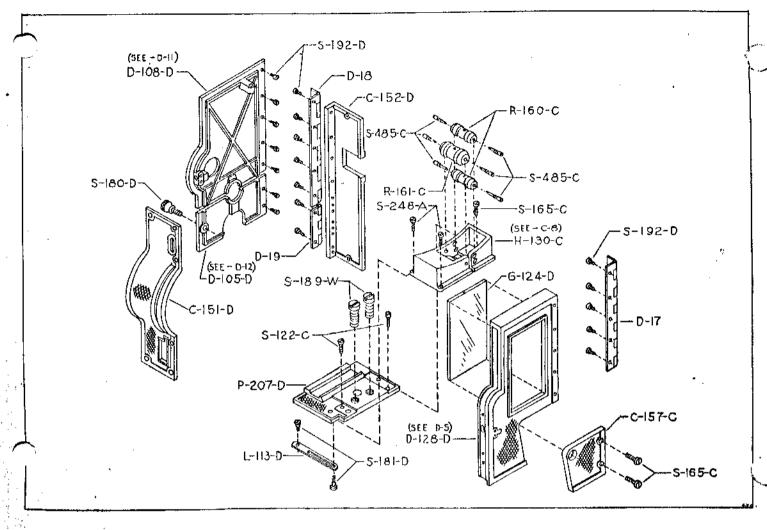
P-207-D	Top plate	
E-100-D	Escutcheon	
S-106-D	Film side door glass clamp fastening screw	v (4
S-122-C	Cover screw	
G-124-DW	Film side door glass for "Ace" projector	
S-165-C	Film side door hinge fastening screw (2)	
S-180-D	Gear side lower door lock screw	
S-192-D	Hinge screws	. :
C-286-C	Film side front cover	
C-365-D	Film side door glass clamp (4)	
S-787-D	Gear side front cover screw (2)	!
C-802-RS	Gear side front cover (Wenzel projector of	only





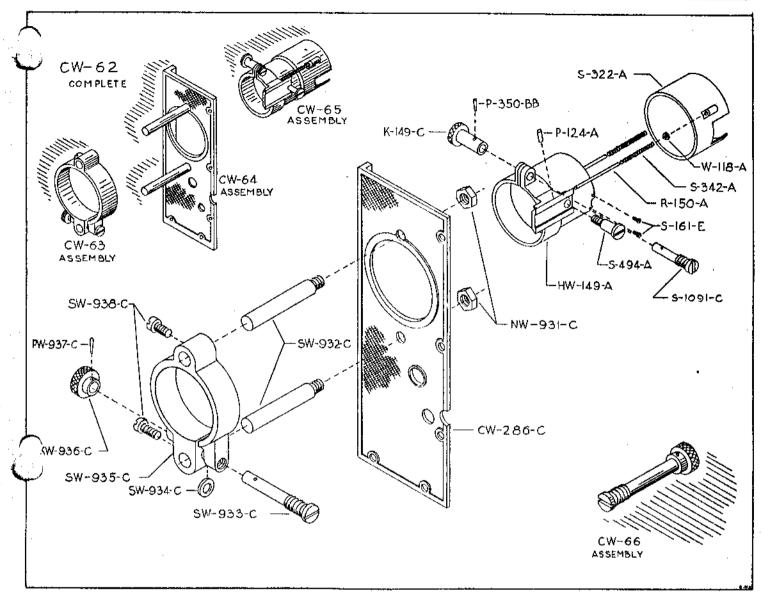
WD-9

*THESE PARTS ARE NOT SOLD SEPARATELY



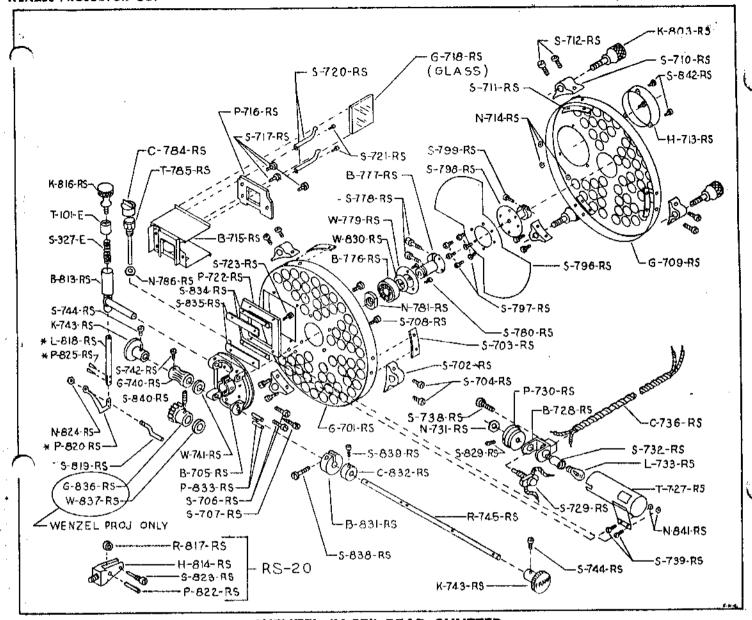
PROJECTOR COVERS (OLD STYLE)

3.7							
Number	Description		Number	Description			
D-4	FILM SIDE DOOR AND HINGE		D-17 FI	LM SIDE DOOR HINGE			
	D-17 Film side door hinge		D-18 G	EAR SIDE UPPER DOOR HINGE			
D-5	D-128-D Film side door S-192-D Film side door hinge screw (5) FILM SIDE DOOR AND KNOB		-	EAR SIDE LOWER DOOR HINGE			
υ-3	D-4 Film side door and hinge K-132-D Door knob			PARTS			
Ġ.	S-246-D Door knob screw (2)		C-151-D	Gear side back cover			
D-11	GEAR SIDE UPPER DOOR AND KNOB ASSEMBLY		C-152-D	Gear side front cover			
	D-18 Gear side upper door hinge		L-113-D	Gear side upper door stop link			
* *	K-106-D Gear side upper door knob		S-122-C	Top plate cover screw (2)			
	D-108-D, Gear side upper door		G-124-D	· · · · · · · · · · · · · · · · · · ·			
	S-178-D Gear side upper door knob screw (2) S-192-D Gear side upper door hinge screw (5)		C-157-C	Film side lower cover			
D-12	GEAR SIDE LOWER DOOR AND HINGE ASSEMBLY D-19 Gear side lower door hinge		S-165-C	Front fastening screw for H-130-C and fasten- ing screw for C-157-C			
	D-105-D Gear side lower door		5-180-D	Gear side lower door lock screw			
	S-192-D Gear side lower door hinge screw (2)		S-181-D	Gear side upper door stop link screw			
C-8	UPPER MAGAZINE ROLLER HOLDER ASSEMBLY		S-189-W				
	H-130-C Upper magazine roller holder		P-207-D	Top plate			
	R-160-C Magazine roller small (2) R-161-C Magazine roller large S-485-C Magazine roller pivot screw (6)		S-248-A	Upper magazine roller holder fastening screw (rear) (2)			
PLEAS	E ORDER BY NUMBER	28		*THESE PARTS ARE NOT SOLD SEPARATELY			

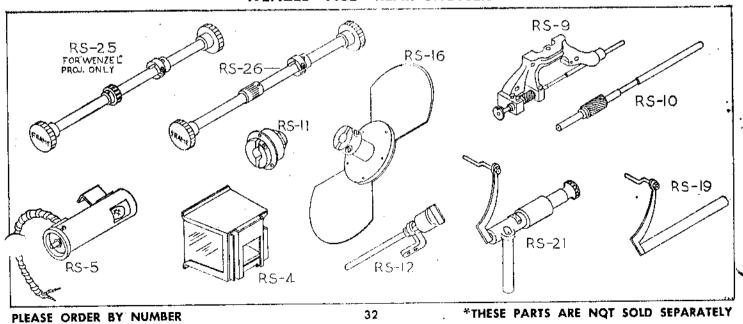


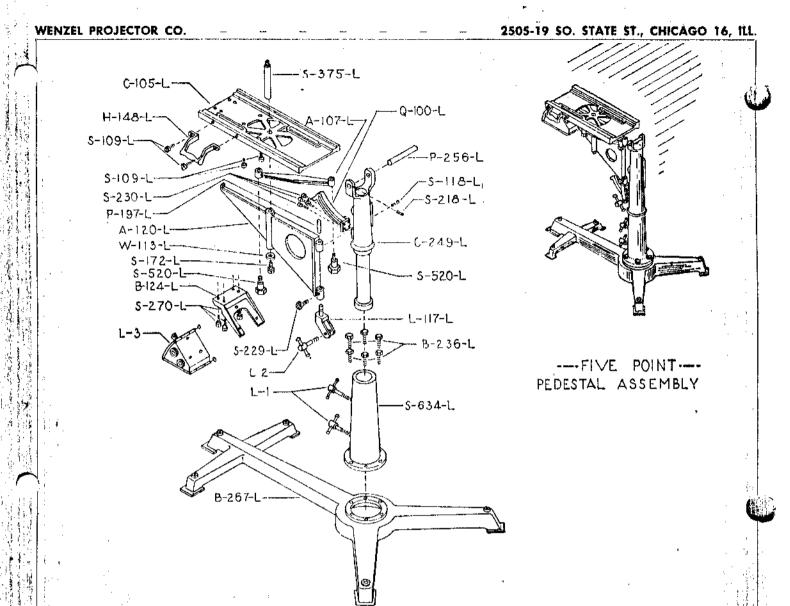
LENS HOLDER AND SUPPORT BRACKET ASSEMBLY FOR 2-3/16" LENS

Number		Description	Number		Description
CW-62		ER & SUPPORT BRACKET COMPLETE		HW-149-A	Projecting lens holder for 2-3/16"
	CW SUB-A				diameter lens
CW-63		ORT BRACKET ASSEMBLY		K-149-C	Clamp knob
		Clamp knob screw		R-150-A	Projecting lens holder silde gulde
	SW-934-C	Clamp knob screw washer		,	rod (2)
	SW-935-C	Lens support bracket		S-322-A	Projecting lens holder slide
	KW-936-C	Clamp knob		S-161-E	Projecting lens holder slide stop
	PW-937-C	Clamp knob taper pin			screw (2)
	SW-938-C	Support bracket stop screw (2)		5-342-A	Projecting lens holder slide
-CW-64	LENS SUPP	ORT BRACKET COVER ASSEMBLY			guide rod spring (2)
	CW-286-C	Lens support bracket cover		P-350-BB	Clamp knob pin
		Support bracket stud nut		S-494-A	Focusing rack retaining screw
		Support bracket studs (2)			Clamp knob screw
CW-65	PROJECTIN	G LENS HOLDER AND SLIDE FOR	CW-66		IOB AND SCREW FOR SUPPORT
		NS (includes C-38)	211 00	BRACKET	TOD MILE STREET FOR SOLLOW
		Projecting lens holder slide washer			Clamp knob screw
·		(2)			Clamp knob
	P-124-A	Focusing gib pin			Clamp knob taper pin
				r # - 737 - C	Cromb knop raper bill
BIFACE	OBDED BY	Attitioner		••	
PLEASE	ORDER BY	MAWREK	29	*THESE	PARTS ARE NOT SOLD SEPARATELY

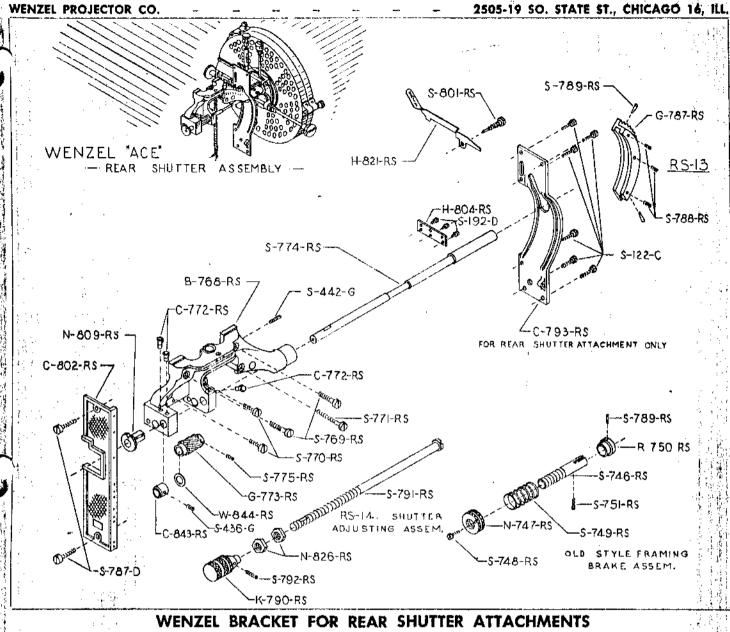


WENZEL "ACE" REAR SHUTTER





Number Descriptio	п	Number	Description Description
"L" PEDESTAL COMPLETE W 1-1 PEDESTAL STAND HA 1-2 QUADRANT LOCK CI 1-3 SWITCH BOX AND CO 1-4 SIXTY AMPERE SWIT- BRACKET ASSEMBLIES B-124-L Switch box it N-132-U Retaining no N-162-L ¾" chase loc N-163-L ¾" chase nip B-189-L Switch box of W-197-L Retaining sc W-197-L Retaining sc B-240-L ¾" chase bu S-387-L Sixty amper S-388-L One hundred S-408-Q Retaining sc	VITH B-267-L FIVE POINT BASE NDLE ASSEMBLY LAMP HANDLE ASSEMBLY DVER CH BOX, SWITCH AND (Includes L-3) bracket ut (3) ck nut (4) pple (4) and cover rew washer (3) shing (4) e switch d ampere switch rew (3) ARTS	A-107-L S-109-L W-113-L L-117-L S-118-L A-120-L H-148-L S-172-L P-197-L S-218-L S-229-L S-230-L B-236-L C-249-L P-256-L B-267-L S-270-L S-375-L S-520-L	Auxiliary arm Lamphouse carriage handle retaining screw Lamphouse carriage washer Quadrant lock Pedestal pivot set screw Slide over arm Lamphouse carriage handle Lamphouse carriage retaining screw Slide over arm pivot Pedestal arm pivot screw Quadrant lock retaining thumb screw Quadrant stand screw Pedestal base bolt (6) Pedestal column Pedestal arm pivot Pedestal base (five point) Switch box screw (4) Lamphouse carriage pivot screw Auxiliary orm pivot screw
C-105-L Lamphouse carr PLEASE ORDER BY NUMBI	_	5- 634-L 0	*THESE PARTS ARE NOT SOLD SEPARATELY



	WEINZEL BRACKET FOR F		AR SHOTTER ATTACHMENTS
Num	per Description		Number Description
RS-9	REAR SHUTTER BRACKET AND OIL CUPS		RS-14 SHUTTER ADJUSTING ASSEMBLY
1	RS-10 Shutter shaft assembly		R-790-RS Shutter adjusting screw knob
1 1 .	B-768-RS Rear shutter bracket		S-791-RS Shutter adjusting screw
	S-769-RS Rear shutter bracket screw large (2)		S-792-RS Shutter adjusting knob set screw
	S-770-RS Rear shutter bracket screw small (2)		N-826-RS Nut for shutter adjusting screw
	S-771-RS Rear shutter bracket screw long		OLD STYLE FRAMING BRAKE ASSEMBLY
	C-772-RS Rear shutter bracket oil cups (3)		S-746-RS Framing rod friction device sleeve 👫 🖟
RS-	• • • •		N-747-RS Friction device lock nut
	G-773-RS Shutter gear (formica)		S-748-RS Lock nut set screw
	S-774-RS Rear shutter shaft		S-749-RS Friction device spring
	S-775-RS Rear shutter shaft gear set screw		R-750-RS framing gear friction sleeve ring
	N-809-RS Rear shutter shaft framing nut		S-751-RS Framing rod device sleeve set screw
	C-843-R\$ Shutter shaft collar (oilite)		PARTS
	S-436-G Shutter shaft collar set screw		S-122-C Gear side back cover fastening screw (6)
	W-844-RS Shutter shaft gear spacer washer (cilite)		S-192-D Fastening screw for H-804-RS hinge plate
	· · · · · · · · · · · · · · · · · · ·		S-787-D Gear side front cover screw (2)
RS-1			C-793-R5 Gear side back cover
	G-787-RS Framing cam gear (for rear shutter		S-801-RS Fire shutter lift lever handle pivot screw
-	attachment only)		C-802-RS Gear side front cover (special for rear shutter)
	G-788-RS Framing cam gear set screw (3)		H-804-RS Drum cover hinge (special for rear shutter) H-821-RS Handle to lift fire shutter
	S-789-RS Rear shutter attachment stap stud (2)		
PLE/	ASE ORDER BY NUMBER	31	*THESE PARTS ARE NOT SOLD SEPARATELY