# FILM-TECH

THE INFORMATION CONTAINED IN THIS ADOBE ACROBAT PDF FILE IS PROVIDED AT YOUR OWN RISK AND GOOD JUDGMENT.

THESE MANUALS ARE DESIGNED TO FACILITATE THE EXCHANGE OF INFORMATION RELATED TO CINEMA PROJECTION AND FILM HANDLING, WITH NO WARRANTIES NOR OBLIGATIONS FROM THE AUTHORS, FOR QUALIFIED FIELD SERVICE ENGINEERS.

IF YOU ARE NOT A QUALIFIED TECHNICIAN, PLEASE MAKE NO ADJUSTMENTS TO ANYTHING YOU MAY READ ABOUT IN THESE ADOBE MANUAL DOWNLOADS.

WWW.FILM-TECH.COM

# AUTHORIZED DISTRIBUTOR: JARCO INDUSTRIES TOLL FREE ORDERING 800-458-7578 WWW.CONCESSIONSTANDS.COM

Part No. 49749 Revised April 2002

# Pop Maxx

# **Instruction Manual**

Model #2552, #2552C, #2552EX, #2552XJ





Cincinnati, OH 45241-4807 USA

# Safety Precautions

# A

#### A CAUTION

This equipment is designed and sold for commercial use only. This equipment is not to be used by the consumer in home use. Do not allow direct contact of this equipment by the public when used in food service locations. Only personnel trained and experienced in the equipment operation may operate this equipment.

Carefully read all installation instructions before operating the equipment.



#### **A** WARNING

Always wear safety glasses when servicing this equipment.



# **A** WARNING

To avoid serious burns, do NOT touch the kettle while it is hot.



### **A** WARNING

Any alterations to this equipment will void the warranty and may cause a dangerous situation. NEVER make alterations to the equipment.

Make sure all machine switches are in the OFF position before plugging the equipment into a receptacle.



# A DANGER

Machine must be properly grounded to prevent electrical shock to personnel.

Do NOT immerse the kettle, warmer, or any other part of this equipment in water.

Always unplug the equipment before cleaning or servicing.

#### NOTE

The information, specifications and illustrations contained in this manual represent the latest data available at time of publication. Right is reserved to make changes as required at the discretion of Gold Medal Products Company without notice.

### **Forward**

This manual covers 12/14 Oz. Pop Maxx Popcorn Machine model numbers 2552, 2552C, 2552EX, and 2552XJ. The only difference between the three models and 2552C is the size of the power supply cord plug. The 2552C has a 20 Amp NEMA 5-20P plug on the power supply cord. The 2552C is intended for use in Canada. The 2552, 2552 EX, and 2552XJ have a 15 Amp NEMA 5-15P plug on the power supply cord.

### **Installation Instructions**

#### **Inspection of Shipment:**

Unpack the shipping container and thoroughly inspect the machine for any damage that may have occurred during transit. Notify the freight carrier immediately in order to file a damage claim.

#### Setup:

Your new Pop Maxx Popcorn Machine is completely assembled and tested at the factory. Remove all packing material and tape before starting operation.

#### **Electrical Requirements:**

The following power supply must be provided:

Model No. 2552: 120 VAC, 60 Hz.
Model No. 2552C: 120 VAC, 60 Hz.
Model No. 2552EX: 240 VAC, 50 Hz.
Model No. 2552 XJ: 100 VAC, 50/60 Hz.

All Models have 1800 Watts.

Your electrician must furnish sufficient current for proper machine operation. It is Gold Medal Products Company's recommendation that this machine be fused on a line by itself. Failure to wire properly will void the warranty and can result in damage to the heat elements, light, motor and etc.

It is Gold Medal Products Company's recommendation that this machine be plugged directly into a wall outlet. The use of extension cords is not recommended due to safety reasons and the popper's performance will be sacrificed/reduced.

## Before You Plug In Machine:

- 1. Make sure that the wall outlet can accept the three (3) prong grounded plug on the power supply cord.
- 2. The wall outlet must have the proper polarity. If in doubt, have a competent electrician inspect the outlet and correct if necessary.
- 3. **DO NOT** use a three (3) prong to two (2) prong adapter.

# **Operating Instructions**

#### **Controls and Their Functions:**

- A. Light & Warmer Switch: This switch operates the overhead light and corn deck freshener heat element.
- B. <u>Kettle Stir Motor Switch:</u> This switch operates the popcorn agitator shaft. This switch must be ON at all times when popcorn (popped and un-popped) exist in the kettle.
- C. Kettle Heat Switch: This switch turns on the heat element located in the popcorn kettle.

#### **Amount of Popcorn and Oil:**

The Pop Maxx is equipped with a twelve ounce (355 ml) corn measure cup. Gold Medal Products Company recommends the use of flavored and colored coconut oil. Coconut oil does not leave black deposits in the kettle like other oils.

Corn Charge: 12 Oz. (355 ml) or 14 Oz. (414 ml)

Oil Charge: 3.0 Oz. (89 ml) (Use w/ 12 Oz. Popcorn Charge)

OR

4.0 Oz. (118 ml) (Use w/ 14 Oz. Popcorn Charge)

Flavacol (Salt): 1 ½ Tablespoon (12 ml)

For easy operation, use authentic Gold Medal Products Company portion pack oil and corn/salt kits. This machine was designed for use with the following portion packs:

Corn/Salt Kit: Model No. 2037 MegaPop Corn & Salt Kit

Oil Portion Pack: Model No. 2639 Naks Pop 4 Coconut Oil, 3.8 Oz. (112 ml)

## **Popping Instructions:**

- Turn both the KETTLE HEAT and KETTLE STIR MOTOR switches ON.
- 2. Test pop three (3) kernels of corn and one ounce (1 Oz.) of popping oil. When the kernels pop, the kettle is ready for use.
- 3. Load both a full corn/oil charge and Flavacol Seasoning Salt into the kettle. Close the lids.
- 4. When the corn has finished popping, gently dump the kettle.
- 5. Repeat the cycle with step number 3. Always pop 3 to 5 batches for the best popcorn.

On the final kettle of corn, it is a good idea to turn the **KETTLE HEAT** switch **OFF** just as the lids are forced open by the popping corn. This procedure saves electricity since the kettle has plenty of heat and eliminates smoke/odor from any oil residue that remains after you have stopped popping.

# **Care And Cleaning**

After completion of a series of poppings, wipe the outside of the kettle with a soft cloth to remove any oil drippings/residue. **DO NOT** let this residue burn on! After completion of popping for the day, let the kettle cool until it is warm to the touch. Unplug the kettle and remove from machine. Use a soft cloth to wipe out the inside of the kettle, kettle lids, kettle crossbar, agitator and all outside surfaces of the kettle.

**DO NOT** immerse the kettle in water or any other cleaning solution, this will void the warranty.

It is recommended as a routine maintenance procedure to use authentic Gold Medal Products Company 2095 Heat'n Kleen inside kettle cooking surface cleaner. Heat'n Kleen will remove any oily build-up and helps maintain a clean cooking surface if used on a routine basis. Heat'n Kleen will not damage the kettle's cook surfaces. Contact your local Gold Medal Products Company dealer if additional cleaning strength is required for extremely dirty kettles.

For fresh corn tomorrow, remove all popped popcorn and place in a clean sealed food container. The container must be suitable for direct food contact.

Clean the glass and all interior/exterior cabinet surfaces. A regularly cleaned machine is easier to keep clean. In addition, a clean machine is more appealing to both customers and increases sales. Your local food service inspectors appreciate a clean machine.

**NOTE: DO NOT** use any cleaners that contain ammonia. Ammonia based cleaners may crack and/or fog the plastic parts on the machine.

# **Cabinet Parts List**

For Models #2552 and #2552C.

Item No.	Part No.	Description	Special Notes
1	40557	Corn Deck Freshener Heat Element *	20 Watt Foil
2	41349	Hinge, Male, Short Left (2)	
3	41350	Hinge, Male, Short Right (2)	
4	41351	Hinge, Female, Long Right (2)	
5	41352	Hinge, Female, Long Left (2)	
6	42532		
7		Light & Warmer Switch	
8	42798	Kettle Heat Switch	
9	42947	50 W Coated Light Bulb	It is recommended to purchase light bulbs locally.
10	47038	Kettle Drive Motor	
11		Lamp Holder	
12		Door & Old Maid Pan Knob (3)	One (1) #8-32 x 5/16" Screw Per Knob Req.
13		Terminal Block, 8 Point	
14	47328	Glide (4)	One (1) P/N 42044 Screw Per Foot
15	47561	Magnetic Catch	
16	49100	Old Maid Pan	
17	49123	Crutch Tip (4)	Slips Over Plastic Foot P/N 47236
18	49330	Kettle Receptacle	
19	49715	Dome	
20	49815	Drop Panel	
21	49816	Door, Front (2) 16 3/4" x 8 13/16"	
22	49826	Glass (3) 16 7/8" x 21 1/4"	It is recommended to purchase glass locally Call for dimensions.
23	67060	Strain Relief	
		I Gear Block Assembly	
25	87085	Power Supply Cord 15 Amp	14 AWG, 3 Conductor
	87148	Power Supply Cord (Canada) 20 Amp	
26	42222	Tinnerman Clip 8-32	
27	75267	Tee Bolt	
28		Light Shield Conical	
29	41314	Screw 10-24 x 3/4" (4)	
30	49777	Popcorn Decal *	

<sup>\*</sup> Not Shown

# **Cabinet Parts List**


For Models #2552EX and #2552XJ.

	2552EX	2552JX		
Item No.	Part No.	Part No.	Description	Special Notes
1	40557EX	40557	Corn Deck Freshener Heat Element *	20 Watt Foil
2	41349	41349	Hinge, Male, Short Left (2)	
3	41350	41350	Hinge, Male, Short Right (2)	
4	41351	41351	Hinge, Female, Long Right (2)	
5	41352	41352	Hinge, Female, Long Left (2)	
6	42532	42532	Kettle Stir Motor Switch	
7	42532	42532	Light & Warmer Switch	
8	42798	42798	Kettle Heat Switch	
9	13122		40 W Coated Light Bulb	It is recommended to purchase
		42947	50 W Coated Light Bulb	light bulbs locally.
10	47067	47121	Kettle Drive Motor	
11	47047	47047	Lamp Holder	
12	47120	47120	Door & Old Maid Pan Knob (3)	One (1) #8-32 x 5/16" Screw Per
				Knob Required
13	47208	47208	Terminal Block, 8 Point	
14	47328	47328	Glide (4)	One P/N 42044 Screw Per Foot
15	47561	47561	Magnetic Catch	
16	49100	49100	Old Maid Pan	O!
17	49123	49123	Crutch Tip (4)	Slips Over Plastic Foot P/N 87079
18	49330	49330	Kettle Receptacle	
19	49715	49715	Dome	
20	49815	49815	Drop Panel	
21	49816	49816	Door, Front (2) 16 3/4" x 8 13/16"	
22	49826	49826	Glass (3) 16 7/8" x 21 1/4"	It is recommended to purchase
_			0	glass locally
2	49740	67060	Strain Relief	14 AWG, 3 Conductor
24			Gear Block Assembly	
25	42369	87085	Power Supply Cord 15 Amp	
26	42222	42222	Tinnerman Clip 8-32	
27	75267	75267	Tee Bolt	
28	40589		Light Shield Conical	
29	41314	41314	Screw 10-24 x 3/4" (4)	
30	49777	49777	Popcorn Decal *	

<sup>\*</sup> Not Shown

# **Cabinet Assembly**





# **Kettle Parts List**

For Models #2552 and #2552C.

Item No.	Part No.	Description	Special Notes
	49739	Lid and Agitator Assembly (Item 1-15)	
1	47110	Knob Dump Handle	
2	49701	Retaining Ring	
3	47060	Spur Gear	
4	47106	Neddle Bearing	
5	61059	1/4"-20 Thumb Screw (2 Req.)	Use W/ Lid/Agitator Assembly
6	49577	Agitator Shaft Assembly 9 1/2" long	
7	46649	Set Collar (2)	
8	47119	Rear Lid	
9	47247	Front Lid Assembly	
10	49736	Crossbar Assembly	
11	41742	Set Screw 10-32 x 3/16 (3) *	
12	76079	Washer 1/4 Lock (2)	
13	49571	Dump Handle	
14	49011	Stir Rod *	
15	49013	Agitator Weight *	
	49738	Kettle Bottom Only (Item 16-31)	
16	61053	Kettle Lead In Cord Complete	
17	61012	8 oz. Kettle Gasket	
18	49763	Wire Assembly 2 1/4" long	Solid Nickle with Terminals
19	49719	Element Clamp (2)	
20	49721	Kettle Weldment	
21	49317	5/16-18 Serrated Lock Nut (2)	
22	49759	High Limit Spacer 5/8" Dia. 3/8" Thick	
23	49758	6-32 x 1 1/8 PH Pan MS ZP Mount Screw	
24	40133	6-32 x 3/4 Phil Pan M/S Mount Screw	
25	49136	6-32 x 3/16" T-Stat Screw (4)	
26	61056	Block, Shell & Kettle (Handle Side)	Center Hole Threaded
27	61013	Block, Shell & Kettle	All Holes Threaded
28	42569	Wire Assembly 5 1/4" long	
29	67888	1600 Watt 120 V Tubular Element	Solid Nickle with Terminals
30	76702	Thermostat L525 F (2)	
31	61017	Kettle Shell	
32	20066	8-32 x 1/2" Countersunk Screw *	Threaded Block
33	20068	8-32 x 1" Countersunk Screw *	Dump Handle/Threaded Block

<sup>\*</sup> Not Shown


# **Kettle Parts List**

For Models #2552EX and #2552XJ.


49739EX 61026	Item No.	Part No.	Part No.	Description	Special Notes
2         49701         49701         Retaining Ring           3         47060         47060         Spur Gear           4         47106         47106         Neddle Bearing           5         61059         61059         1/4"-20 Thumb Screw (2 Req.)         Use W/ Lid/Agitator Assembly           6         49577         49577         Agitator Shaft Assembly 9 1/2" long         46449         46649         Set Collar (2)           8         47119         47119         Rear Lid         47247         Front Lid Assembly           10         49736         49736         Crossbar Assembly         49736         49736           11         41742         41742         Set Screw 10-32 x 3/16 (3) *         49571         49571         Dump Handle         49671         49571         Dump Handle         49671         49971         49671         Agitator Weight *         49738EX         49738         Kettle Bottom Only (Item 16-31)         Kettle Giola         Kettle Gasket         49738EX         49738         Kettle Cad In Cord Complete         61012         8 0z. Kettle Gasket         Solid Nickle with Terminals           19         49719         49719         Kettle Gasket         49759         49759         High Limit Spacer 5/8* Dia. 3/8* Thick		49739EX	61026	Lid and Agitator Assembly (Item 1-15)	
3         47060         47060         Spur Gear           4         47106         47106         Neddle Bearing           5         61059         61059         1/4"-20 Thumb Screw (2 Req.)         Use W/ Lid/Agitator Assembly           6         49577         49577         Agitator Shaft Assembly 9 1/2" long           7         46649         46649         Set Collar (2)           8         47119         47119         Rear Lid           9         47247         47247         Front Lid Assembly           10         49736         49736         Crossbar Assembly           11         41742         41742         Set Screw 10-32 x 3/16 (3) *           12         76079         76079         Washer 1/4 Lock (2)           13         49571         49571         Dump Handle           14         49011         49011         Stir Rod *           49738EX         49738         Kettle Bottom Only (Item 16-31)           16         61053         61053         61053         Kettle Gasket           18         49763         49763         Wire Assembly 2 1/4" long         Solid Nickle with Terminals           19         49719         49721         Kettle Weldment         Kettle Ser	1	47110	47110	Knob Dump Handle	
4         47106         47106         Neddle Bearing           5         61059         61059         1/4"-20 Thumb Screw (2 Req.)         Use W/ Lid/Agitator Assembly           6         49577         49577         Agitator Shaft Assembly 9 1/2" long           7         46649         46649         Set Collar (2)           8         47119         47119         Rear Lid           9         47247         47247         Front Lid Assembly           10         49736         49736         Crossbar Assembly           11         41742         41742         Set Screw 10-32 x 3/16 (3) *           12         76079         76079         Washer 1/4 Lock (2)           13         49571         49571         Dump Handle           14         49011         49011         Stir Rod *           49738EX         49738         Kettle Bottom Only (Item 16-31)           16         61053         61053         Kettle Ead In Cord Complete           17         61012         8 0z. Kettle Gasket           18         49763         49763         Wire Assembly 2 1/4" long         Solid Nickle with Terminals           19         49719         49719         High Limit Spacer 5/8" Dia. 3/8" Thick         A9758 <td>2</td> <td>49701</td> <td>49701</td> <td>Retaining Ring</td> <td></td>	2	49701	49701	Retaining Ring	
5         61059         61059         1/4"-20 Thumb Screw (2 Req.)         Use W/ Lid/Agitator Assembly           6         49577         49577         Agitator Shaft Assembly 9 1/2" long           7         46649         46649         Set Collar (2)           8         47119         47119         Rear Lid           9         47247         47247         Front Lid Assembly           10         49736         49736         Crossbar Assembly           11         41742         41742         Set Screw 10-32 x 3/16 (3) *           12         76079         76079         Washer 1/4 Lock (2)           13         49571         49571         Dump Handle           14         49011         49011         Stir Rod *           15         49013         49013         Agitator Weight *           49738EX         49738         Kettle Bottom Only (Item 16-31)           16         61053         61053         Kettle Lead In Cord Complete           17         61012         61012         8 0z. Kettle Gasket           18         49763         49763         Wire Assembly 2 1/4" long         Solid Nickle with Terminals           19         49719         49719         Fight Limit Spacer 5/8" Dia. 3/8" Th	3	47060	47060	Spur Gear	
6 49577 49577 Agitator Shaft Assembly 9 1/2" long 7 46649 46649 Set Collar (2) 8 47119 47119 Rear Lid 9 47247 47247 Front Lid Assembly 10 49736 49736 Crossbar Assembly 11 41742 41742 Set Screw 10-32 x 3/16 (3) * 12 76079 76079 Washer 1/4 Lock (2) 13 49571 49571 Dump Handle 14 49011 49011 Stir Rod * 15 49013 49013 Agitator Weight * 49738EX 49738 Kettle Bottom Only (Item 16-31) 16 61053 61053 Kettle Lead In Cord Complete 17 61012 61012 8 oz. Kettle Gasket 18 49763 49763 Wire Assembly 2 1/4" long Solid Nickle with Terminals 19 49719 49719 Element Clamp (2) 20 49721 49721 Kettle Weldment 21 49317 49317 5/16-18 Serrated Lock Nut (2) 22 49759 49759 High Limit Spacer 5/8" Dia. 3/8" Thick 23 49758 49758 6-32 x 1 1/8 PH Pan ZP Mount Screw 24 40133 40133 6-32 x 3/4 Phil Pan M/S Mount Screw 25 49136 49136 6-32 x 3/16" T-Stat Screw (4) 26 61056 61056 Block, Shell & Kettle (Handle Side) Center Hole Threaded 27 61013 61013 Block, Shell & Kettle (Handle Side) Center Hole Threaded 28 42569 42569 Wire Assembly 5 1/4" long 29 67888EX 67888 1600 Watt 120 V Tubular Element Solid Nickle with Terminals 30 76702 76702 Thermostat L525 F (2) 31 61017 61017 Kettle Shell 32 20066 20066 8-32 x 1/2" Countersunk Screw * Threaded Block	4	47106	47106	Neddle Bearing	
7       46649       46649       Set Collar (2)         8       47119       47119       Rear Lid         9       47247       47247       Front Lid Assembly         10       49736       49736       Crossbar Assembly         11       41742       41742       Set Screw 10-32 x 3/16 (3) *         12       76079       76079       Washer 1/4 Lock (2)         13       49571       49571       Dump Handle         14       49011       49011       Stir Rod *         15       49013       49013       Agitator Weight *         49738EX       49738       Kettle Bottom Only (Item 16-31)         16       61053       61053       Kettle Lead In Cord Complete         17       61012       61012       8 oz. Kettle Gasket         18       49763       49763       Wire Assembly 2 1/4" long       Solid Nickle with Terminals         19       49719       49719       Element Clamp (2)         20       49721       49721       Kettle Weldment         21       49317       49317       5/16-18 Serrated Lock Nut (2)         22       49758       49758       6-32 x 1/8 PH Pan ZP Mount Screw         24       40133 <td< td=""><td>5</td><td>61059</td><td>61059</td><td>1/4"-20 Thumb Screw (2 Req.)</td><td>Use W/ Lid/Agitator Assembly</td></td<>	5	61059	61059	1/4"-20 Thumb Screw (2 Req.)	Use W/ Lid/Agitator Assembly
8       47119       47119       Rear Lid         9       47247       47247       Front Lid Assembly         10       49736       49736       Crossbar Assembly         11       41742       41742       Set Screw 10-32 x 3/16 (3) *         12       76079       76079       Washer 1/4 Lock (2)         13       49571       49571       Dump Handle         14       49011       49011       Stir Rod *         15       49013       49013       Agitator Weight *         49738EX       49738       Kettle Bottom Only (Item 16-31)         16       61053       61053       Kettle Lead In Cord Complete         17       61012       61012       8 oz. Kettle Gasket         18       49763       49763       Wire Assembly 2 1/4" long       Solid Nickle with Terminals         19       49719       49719       Element Clamp (2)         20       49721       49721       Kettle Weldment         21       49317       5/16-18 Serrated Lock Nut (2)         22       49758       49759       High Limit Spacer 5/8" Dia. 3/8" Thick         23       49758       49758       6-32 x 3/16" T-Stat Screw (4)         26       61056 <t< td=""><td>6</td><td>49577</td><td>49577</td><td>Agitator Shaft Assembly 9 1/2" long</td><td></td></t<>	6	49577	49577	Agitator Shaft Assembly 9 1/2" long	
9 47247 47247 Front Lid Assembly 10 49736 49736 Crossbar Assembly 11 41742 41742 Set Screw 10-32 x 3/16 (3) * 12 76079 76079 Washer 1/4 Lock (2) 13 49571 49571 Dump Handle 14 49011 49011 Stir Rod * 15 49013 49013 Agitator Weight * 49738EX 49738 Kettle Bottom Only (Item 16-31) 16 61053 61053 Kettle Lead In Cord Complete 17 61012 61012 8 oz. Kettle Gasket 18 49763 49763 Wire Assembly 2 1/4" long Solid Nickle with Terminals 19 49719 49719 Element Clamp (2) 20 49721 49721 Kettle Weldment 21 49317 49317 5/16-18 Serrated Lock Nut (2) 22 49759 49759 High Limit Spacer 5/8" Dia. 3/8" Thick 23 49758 49758 6-32 x 1 1/8 PH Pan ZP Mount Screw 24 40133 40133 6-32 x 3/4 Phil Pan M/S Mount Screw 25 49136 49136 6-32 x 3/16" T-Stat Screw (4) 26 61056 61056 Block, Shell & Kettle (Handle Side) Center Hole Threaded 27 61013 61013 Block, Shell & Kettle (Handle Side) Center Hole Threaded 28 42569 42569 Wire Assembly 5 1/4" long 29 67888EX 67888 1600 Watt 120 V Tubular Element Solid Nickle with Terminals 30 76702 76702 Thermostat L525 F (2) 31 61017 61017 Kettle Shell 32 20066 20066 8-32 x 1/2" Countersunk Screw * Threaded Block	7	46649	46649	Set Collar (2)	
10		47119	47119	Rear Lid	
11	9	47247	47247	Front Lid Assembly	
12 76079 76079 Washer 1/4 Lock (2) 13 49571 49571 Dump Handle 14 49011 49011 Stir Rod * 15 49013 49013 Agitator Weight * 49738EX 49738 Kettle Bottom Only (Item 16-31) 16 61053 61053 Kettle Lead In Cord Complete 17 61012 61012 8 oz. Kettle Gasket 18 49763 49763 Wire Assembly 2 1/4" long Solid Nickle with Terminals 19 49719 49719 Element Clamp (2) 20 49721 49721 Kettle Weldment 21 49317 49317 5/16-18 Serrated Lock Nut (2) 22 49759 49759 High Limit Spacer 5/8" Dia. 3/8" Thick 23 49758 49758 6-32 x 1 1/8 PH Pan ZP Mount Screw 24 40133 40133 6-32 x 3/4 Phil Pan M/S Mount Screw 25 49136 49136 6-32 x 3/16" T-Stat Screw (4) 26 61056 61056 Block, Shell & Kettle (Handle Side) Center Hole Threaded 27 61013 61013 Block, Shell & Kettle (Handle Side) Center Hole Threaded 28 42569 42569 Wire Assembly 5 1/4" long 29 67888EX 67888 1600 Watt 120 V Tubular Element Solid Nickle with Terminals 30 76702 76702 Thermostat L525 F (2) 31 61017 61017 Kettle Shell 32 20066 20066 8-32 x 1/2" Countersunk Screw * Threaded Block	10	49736	49736	Crossbar Assembly	
13       49571       49571       Dump Handle         14       49011       49011       Stir Rod *         15       49013       49013       Agitator Weight *         49738EX       49738       Kettle Bottom Only (Item 16-31)         16       61053       61053       Kettle Lead In Cord Complete         17       61012       61012       8 oz. Kettle Gasket         18       49763       49763       Wire Assembly 2 1/4" long       Solid Nickle with Terminals         19       49719       49719       Element Clamp (2)         20       49721       49721       Kettle Weldment         21       49317       49317       5/16-18 Serrated Lock Nut (2)         22       49759       49759       High Limit Spacer 5/8" Dia. 3/8" Thick         23       49758       49758       6-32 x 1 1/8 PH Pan ZP Mount Screw         24       40133       40133       6-32 x 3/16" T-Stat Screw (4)         26       61056       61056       Block, Shell & Kettle (Handle Side)       Center Hole Threaded         27       61013       61013       Block, Shell & Kettle       All Holes Threaded         28       42569       42569       Wire Assembly 5 1/4" long       Solid Nickle with Terminals	11	41742	41742	Set Screw 10-32 x 3/16 (3) *	
14       49011       49013       Agitator Weight *         49738EX       49738       Kettle Bottom Only (Item 16-31)         16       61053       61053       Kettle Lead In Cord Complete         17       61012       61012       8 oz. Kettle Gasket         18       49763       49763       Wire Assembly 2 1/4" long       Solid Nickle with Terminals         19       49719       49719       Element Clamp (2)         20       49721       Kettle Weldment         21       49317       49317       5/16-18 Serrated Lock Nut (2)         22       49759       49759       High Limit Spacer 5/8" Dia. 3/8" Thick         23       49758       49758       6-32 x 1 1/8 PH Pan ZP Mount Screw         24       40133       40133       6-32 x 3/4 Phil Pan M/S Mount Screw         25       49136       49136       6-32 x 3/16" T-Stat Screw (4)         26       61056       61056       Block, Shell & Kettle (Handle Side)       Center Hole Threaded         27       61013       61013       Block, Shell & Kettle       All Holes Threaded         28       42569       42569       Wire Assembly 5 1/4" long         29       67888EX       67888       1600 Watt 120 V Tubular Element       Solid N	12	76079	76079	Washer 1/4 Lock (2)	
15       49013       49013       Agitator Weight *         49738EX       49738       Kettle Bottom Only (Item 16-31)         16       61053       61053       Kettle Lead In Cord Complete         17       61012       61012       8 oz. Kettle Gasket         18       49763       49763       Wire Assembly 2 1/4" long       Solid Nickle with Terminals         19       49719       49719       Element Clamp (2)         20       49721       Kettle Weldment         21       49317       49317       5/16-18 Serrated Lock Nut (2)         22       49759       49759       High Limit Spacer 5/8" Dia. 3/8" Thick         23       49758       49758       6-32 x 1 1/8 PH Pan ZP Mount Screw         24       40133       40133       6-32 x 3/4 Phil Pan M/S Mount Screw         25       49136       49136       6-32 x 3/16" T-Stat Screw (4)         26       61056       61056       Block, Shell & Kettle (Handle Side)       Center Hole Threaded         27       61013       61013       Block, Shell & Kettle       All Holes Threaded         28       42569       42569       Wire Assembly 5 1/4" long         29       67888EX       67888       1600 Watt 120 V Tubular Element       Solid N	13	49571	49571	Dump Handle	
49738EX 49738 Kettle Bottom Only (Item 16-31)  16 61053 61053 Kettle Lead In Cord Complete  17 61012 61012 8 oz. Kettle Gasket  18 49763 49763 Wire Assembly 2 1/4" long Solid Nickle with Terminals  19 49719 49719 Element Clamp (2)  20 49721 49721 Kettle Weldment  21 49317 49317 5/16-18 Serrated Lock Nut (2)  22 49759 49759 High Limit Spacer 5/8" Dia. 3/8" Thick  23 49758 49758 6-32 x 1 1/8 PH Pan ZP Mount Screw  24 40133 40133 6-32 x 3/4 Phil Pan M/S Mount Screw  25 49136 49136 6-32 x 3/16" T-Stat Screw (4)  26 61056 61056 Block, Shell & Kettle (Handle Side) Center Hole Threaded  27 61013 61013 Block, Shell & Kettle (Handle Side) Center Hole Threaded  28 42569 42569 Wire Assembly 5 1/4" long  29 67888EX 67888 1600 Watt 120 V Tubular Element Solid Nickle with Terminals  30 76702 76702 Thermostat L525 F (2)  31 61017 61017 Kettle Shell  32 20066 20066 8-32 x 1/2" Countersunk Screw * Threaded Block	14	49011	49011	Stir Rod *	
16       61053       61053       Kettle Lead In Cord Complete         17       61012       61012       8 oz. Kettle Gasket         18       49763       49763       Wire Assembly 2 1/4" long       Solid Nickle with Terminals         19       49719       49719       Element Clamp (2)         20       49721       49721       Kettle Weldment         21       49317       49317       5/16-18 Serrated Lock Nut (2)         22       49759       49759       High Limit Spacer 5/8" Dia. 3/8" Thick         23       49758       49758       6-32 x 1 1/8 PH Pan ZP Mount Screw         24       40133       40133       6-32 x 3/4 Phil Pan M/S Mount Screw         25       49136       49136       6-32 x 3/16" T-Stat Screw (4)         26       61056       61056       Block, Shell & Kettle (Handle Side)       Center Hole Threaded         27       61013       61013       Block, Shell & Kettle       All Holes Threaded         28       42569       42569       Wire Assembly 5 1/4" long       Solid Nickle with Terminals         30       76702       76702       Thermostat L525 F (2)         31       61017       61017       Kettle Shell         32       20066       20066	15	49013	49013	Agitator Weight *	
17       61012       61012       8 oz. Kettle Gasket         18       49763       49763       Wire Assembly 2 1/4" long       Solid Nickle with Terminals         19       49719       49719       Element Clamp (2)         20       49721       49721       Kettle Weldment         21       49317       49317       5/16-18 Serrated Lock Nut (2)         22       49759       49759       High Limit Spacer 5/8" Dia. 3/8" Thick         23       49758       49758       6-32 x 1 1/8 PH Pan ZP Mount Screw         24       40133       40133       6-32 x 3/4 Phil Pan M/S Mount Screw         25       49136       49136       6-32 x 3/16" T-Stat Screw (4)         26       61056       61056       Block, Shell & Kettle (Handle Side)       Center Hole Threaded         27       61013       61013       Block, Shell & Kettle       All Holes Threaded         28       42569       42569       Wire Assembly 5 1/4" long       Solid Nickle with Terminals         29       67888EX       67888       1600 Watt 120 V Tubular Element       Solid Nickle with Terminals         30       76702       76702       Thermostat L525 F (2)         31       61017       61017       Kettle Shell         32<		49738EX	49738	Kettle Bottom Only (Item 16-31)	
18       49763       49763       Wire Assembly 2 1/4" long       Solid Nickle with Terminals         19       49719       49719       Element Clamp (2)         20       49721       49721       Kettle Weldment         21       49317       49317       5/16-18 Serrated Lock Nut (2)         22       49759       49759       High Limit Spacer 5/8" Dia. 3/8" Thick         23       49758       49758       6-32 x 1 1/8 PH Pan ZP Mount Screw         24       40133       40133       6-32 x 3/4 Phil Pan M/S Mount Screw         25       49136       49136       6-32 x 3/16" T-Stat Screw (4)         26       61056       61056       Block, Shell & Kettle (Handle Side)       Center Hole Threaded         27       61013       61013       Block, Shell & Kettle       All Holes Threaded         28       42569       42569       Wire Assembly 5 1/4" long         29       67888EX       67888       1600 Watt 120 V Tubular Element       Solid Nickle with Terminals         30       76702       76702       Thermostat L525 F (2)         31       61017       61017       Kettle Shell         32       20066       20066       8-32 x 1/2" Countersunk Screw * Threaded Block	16	61053	61053	Kettle Lead In Cord Complete	
19	17	61012	61012	8 oz. Kettle Gasket	
20       49721       49721       Kettle Weldment         21       49317       49317       5/16-18 Serrated Lock Nut (2)         22       49759       49759       High Limit Spacer 5/8" Dia. 3/8" Thick         23       49758       49758       6-32 x 1 1/8 PH Pan ZP Mount Screw         24       40133       40133       6-32 x 3/4 Phil Pan M/S Mount Screw         25       49136       49136       6-32 x 3/16" T-Stat Screw (4)         26       61056       61056       Block, Shell & Kettle (Handle Side)       Center Hole Threaded         27       61013       61013       Block, Shell & Kettle       All Holes Threaded         28       42569       42569       Wire Assembly 5 1/4" long         29       67888EX       67888       1600 Watt 120 V Tubular Element       Solid Nickle with Terminals         30       76702       76702       Thermostat L525 F (2)         31       61017       61017       Kettle Shell         32       20066       20066       8-32 x 1/2" Countersunk Screw *       Threaded Block	18	49763	49763	Wire Assembly 2 1/4" long	Solid Nickle with Terminals
21       49317       5/16-18 Serrated Lock Nut (2)         22       49759       49759       High Limit Spacer 5/8" Dia. 3/8" Thick         23       49758       49758       6-32 x 1 1/8 PH Pan ZP Mount Screw         24       40133       40133       6-32 x 3/4 Phil Pan M/S Mount Screw         25       49136       49136       6-32 x 3/16" T-Stat Screw (4)         26       61056       61056       Block, Shell & Kettle (Handle Side)       Center Hole Threaded         27       61013       61013       Block, Shell & Kettle       All Holes Threaded         28       42569       42569       Wire Assembly 5 1/4" long         29       67888EX       67888       1600 Watt 120 V Tubular Element       Solid Nickle with Terminals         30       76702       76702       Thermostat L525 F (2)         31       61017       61017       Kettle Shell         32       20066       20066       8-32 x 1/2" Countersunk Screw *       Threaded Block	19	49719	49719	Element Clamp (2)	
22       49759       49759       High Limit Spacer 5/8" Dia. 3/8" Thick         23       49758       49758       6-32 x 1 1/8 PH Pan ZP Mount Screw         24       40133       40133       6-32 x 3/4 Phil Pan M/S Mount Screw         25       49136       49136       6-32 x 3/16" T-Stat Screw (4)         26       61056       61056       Block, Shell & Kettle (Handle Side)       Center Hole Threaded         27       61013       61013       Block, Shell & Kettle       All Holes Threaded         28       42569       42569       Wire Assembly 5 1/4" long         29       67888EX       67888       1600 Watt 120 V Tubular Element       Solid Nickle with Terminals         30       76702       76702       Thermostat L525 F (2)         31       61017       61017       Kettle Shell         32       20066       20066       8-32 x 1/2" Countersunk Screw *       Threaded Block	20	49721	49721	Kettle Weldment	
23       49758       49758       6-32 x 1 1/8 PH Pan ZP Mount Screw         24       40133       40133       6-32 x 3/4 Phil Pan M/S Mount Screw         25       49136       49136       6-32 x 3/16" T-Stat Screw (4)         26       61056       61056       Block, Shell & Kettle (Handle Side)       Center Hole Threaded         27       61013       61013       Block, Shell & Kettle       All Holes Threaded         28       42569       42569       Wire Assembly 5 1/4" long         29       67888EX       67888       1600 Watt 120 V Tubular Element       Solid Nickle with Terminals         30       76702       76702       Thermostat L525 F (2)         31       61017       61017       Kettle Shell         32       20066       20066       8-32 x 1/2" Countersunk Screw *       Threaded Block	21	49317	49317	5/16-18 Serrated Lock Nut (2)	
24       40133       40133       6-32 x 3/4 Phil Pan M/S Mount Screw         25       49136       49136       6-32 x 3/16" T-Stat Screw (4)         26       61056       61056       Block, Shell & Kettle (Handle Side)       Center Hole Threaded         27       61013       61013       Block, Shell & Kettle       All Holes Threaded         28       42569       42569       Wire Assembly 5 1/4" long         29       67888EX       67888       1600 Watt 120 V Tubular Element       Solid Nickle with Terminals         30       76702       76702       Thermostat L525 F (2)         31       61017       61017       Kettle Shell         32       20066       20066       8-32 x 1/2" Countersunk Screw *       Threaded Block	22	49759	49759	High Limit Spacer 5/8" Dia. 3/8" Thick	
25       49136       49136       6-32 x 3/16" T-Stat Screw (4)         26       61056       61056       Block, Shell & Kettle (Handle Side)       Center Hole Threaded         27       61013       61013       Block, Shell & Kettle       All Holes Threaded         28       42569       42569       Wire Assembly 5 1/4" long         29       67888EX       67888       1600 Watt 120 V Tubular Element       Solid Nickle with Terminals         30       76702       76702       Thermostat L525 F (2)         31       61017       61017       Kettle Shell         32       20066       20066       8-32 x 1/2" Countersunk Screw *       Threaded Block	23	49758	49758	6-32 x 1 1/8 PH Pan ZP Mount Screw	
26       61056       61056       Block, Shell & Kettle (Handle Side)       Center Hole Threaded         27       61013       61013       Block, Shell & Kettle       All Holes Threaded         28       42569       42569       Wire Assembly 5 1/4" long         29       67888EX       67888       1600 Watt 120 V Tubular Element       Solid Nickle with Terminals         30       76702       76702       Thermostat L525 F (2)         31       61017       61017       Kettle Shell         32       20066       20066       8-32 x 1/2" Countersunk Screw *       Threaded Block	24	40133	40133	6-32 x 3/4 Phil Pan M/S Mount Screw	
27       61013       61013       Block, Shell & Kettle       All Holes Threaded         28       42569       42569       Wire Assembly 5 1/4" long         29       67888EX       67888       1600 Watt 120 V Tubular Element       Solid Nickle with Terminals         30       76702       76702       Thermostat L525 F (2)         31       61017       61017       Kettle Shell         32       20066       20066       8-32 x 1/2" Countersunk Screw *       Threaded Block	25	49136	49136	6-32 x 3/16" T-Stat Screw (4)	
28       42569       42569       Wire Assembly 5 1/4" long         29       67888EX       67888       1600 Watt 120 V Tubular Element       Solid Nickle with Terminals         30       76702       76702       Thermostat L525 F (2)         31       61017       61017       Kettle Shell         32       20066       20066       8-32 x 1/2" Countersunk Screw *       Threaded Block	26	61056	61056	Block, Shell & Kettle (Handle Side)	Center Hole Threaded
29       67888EX       67888       1600 Watt       120 V Tubular Element       Solid Nickle with Terminals         30       76702       76702       Thermostat L525 F (2)         31       61017       61017       Kettle Shell         32       20066       20066       8-32 x 1/2" Countersunk Screw *       Threaded Block	27	61013	61013	Block, Shell & Kettle	All Holes Threaded
30 76702 76702 Thermostat L525 F (2) 31 61017 61017 Kettle Shell 32 20066 20066 8-32 x 1/2" Countersunk Screw * Threaded Block	28	42569	42569	Wire Assembly 5 1/4" long	
31 61017 61017 Kettle Shell 32 20066 20066 8-32 x 1/2" Countersunk Screw * Threaded Block	29	67888EX	67888	1600 Watt 120 V Tubular Element	Solid Nickle with Terminals
32 20066 20066 8-32 x 1/2" Countersunk Screw * Threaded Block		76702	76702	` '	
	31	61017	61017		
33 20068 20068 8-32 x 1" Countersunk Screw * Dump Handle/Threaded Block	32	20066	20066	8-32 x 1/2" Countersunk Screw *	Threaded Block
	33	20068	20068	8-32 x 1" Countersunk Screw *	Dump Handle/Threaded Block

<sup>\*</sup> Not Shown

# **Kettle Complete**

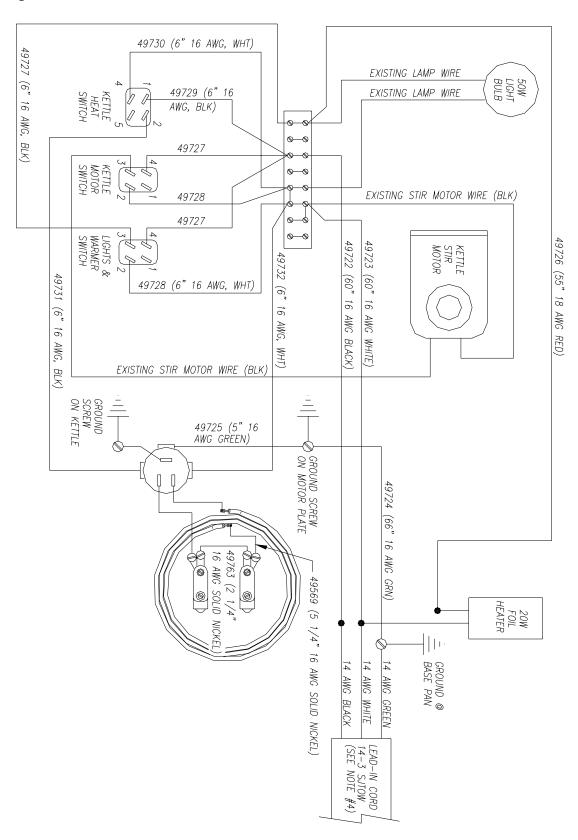


# **Open Kettle**



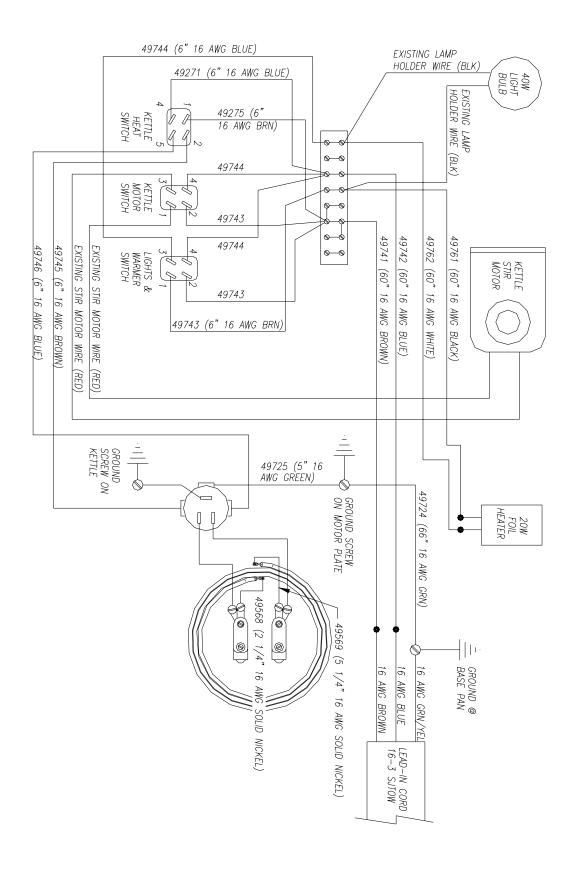
# **ELECTRICAL SCHEMATIC**

Wiring diagram for #2552 and #2552C.



# **ELECTRICAL SCHEMATIC**

Wiring diagram for #2552EX.



# **ELECTRICAL SCHEMATIC**

Wiring diagram for #2552JX.

