
Fil m-Tech

The information contained in this Adobe Acrobat pdf file is provided at your own risk and good judgment.

These manuals are designed to facilitate the exchange of information related to cinema projection and film handling, with no warranties nor obligations from the authors, for qualified field service engineers.

If you are not a qualified technician, please make no adjuatments to anything you may read about in these Adobe manual downloads

www.film-tech.com



News and Information for the Theatrical Motion Picture Industry from Eastman Kodak Company






EPHRON WINS EASTMAN AWARD

A U T O M A T I O N T R O U B L E S H O O T I N G

ITEA ROSTER



October 1996 H-50-41

CONTENTS

- 2 Projection:
 PYTLAK'S PRACTICAL
 PROJECTION POINTERS
- 3 Interview: NORA EPHRON
- 7 Technology: THEATRE AUTOMATION SYSTEMS
- 10 ITEA:
 MEMBERSHIP
 ROSTER

If you have any questions or comments, please write to:

Editor Film Notes for Reel People 6700 Santa Monica Blvd. Hollywood, CA 90038

Pytlak's Practical Projection Pointers

I've noticed that scope prints usually project a higher quality image on the screen than flat prints First of all, the picture is brighter. The images seem to be sharper and have less grain. The picture is easier to focus and doesn't seem to "breathe" as much, especially on our larger screens that use 4000-watt bulbs. I thought the only difference between scope and flat was the lens. Are scope lenses that much better quality than flat?

Most people would agree A with your observations. However, the answer is not the quality of the lens, but rather the fact that more of the film image area winds up on the screen. The introduction of Cinemascope by 20th Century Fox in 1953, with the feature film *The Robe*, still stands as one of the most significant engineering achievements in motion picture technology. The most common image size used for flat widescreen projection today is .825 inches wide by .446 inches high, giving a 1.85:1 aspect ratio. Scope aspect ratio today is 2.35 or 2.4:1. About 20 percent of today's releases are in scope. Typically, they are big budget, high profile movies. Last summer's examples include Twister. Mission



JOHN PYTLAK Senior Technical Associate Motion Picture Systems Development Group

Impossible, The Rock, Phenomenon, Eraser, Tin Cup, and Independence Day.

Why Scope Is Brighter Than Flat

Scope usually looks better onscreen simply because the scope format is more efficient in light usage from the lamphouse. Most lamphouses produce a circular cone of light, focused at the aperture of the projector. The most efficient format would use a square aperture, .825 inches wide and .825 inches high, with the lamphouse focused to uniformly illuminate the full diagonal of the square inscribed in the illuminated circle. Of course this is impractical, as changing the pulldown-from the standard 3/4 inch (4 perforations) would major require projector modification. The .825-inch by .69-inch aperture of today's anamorphic format comes closer to this most efficient square format than the elongated rectangle of the .825-inch by .446-inch flat format, which has only 65

Continued on Page 5

Interview

Nora Ephron Named Eastman Award Recipient

This year's George Eastman Award winner is filmmaker Nora Ephron.
She was presented with the prestigious award at the 1996 Show East convention in Atlantic City.

ora Ephron returns to the genre of romantic comedy-and brings a fabled touch of divine intervention—with the upcoming John Travolta film *Michael*. She has received three Academy Award nominations for Best Original Screenplay for *Sleepless in Seattle* (with David Ward and Jeff Arch), *When Harry Met Sally*, and the reallife drama *Silkwood* (co-written with Alice Arlen).

Ms. Ephron began her screenwriting career after years as one of the country's best known journalists, authoring numerous articles for the New York *Post*, *Esquire*, New York *Times*, and *New York* magazine, among others. Two essay collections became bestsellers. As director, coproducer, and co-writer of Turner Pictures' first film *Michael*, she wears many hats.

Q: Did you feel that you were a bit over-extended holding so many titles in *Michael*?

A: No, not really. Whenever you direct, you do a certain amount of producing—and this is especially true when you've written the material.

Q: Was the move from writer to director a kind of natural progression then?

A: I came to directing from words. I wasn't one



Nora Ephron directs John Travolta in Turner Pictures' MICHAEL @Turner Pictures, 1996

of those directors who starts out with a lot of visual images, and it took me awhile to start thinking that way. And I can't imagine that I'll ever really overcome my initial bias toward words. Luckily, I worked with good cinematographers, and that helps.

Q: An imaginative cinematographer to assist in translating words to images must be very important to the final "look" onscreen.

A: I'd always wanted to work with John Lindley, even before I saw *Field of Dreams*. I saw *True Believer* a few months before I directed my first movie, and talked to him about doing *This Is My*

MICHAEL is a movie about a couple of tabloid reporters sent to find an angel in Iowa, and we had to find all sorts of ways to make the transition from real to where-we-are...

Life. But I especially wanted him to do Michael because Field of Dreams is a kind of second cousin to what we were trying to do in Michael—which is to walk the line between reality and magic. Michael is a movie about a couple of tabloid reporters sent to find an angel in Iowa, and we had to find all sorts of ways to make the transition from real to where-we-are, or, as I kept saying, from Kansas to Oz.

Q: Have you enjoyed your past associations with cinematographers, as far as going maybe even a little further than you had imagined possible when you wrote the story?

A: A good cinematographer can even find ways to make scenes that aren't particularly interesting work. On Sleepless in Seattle, we were shooting a scene where Tom Hanks was on the telephone-and it was a long phone call. He was sitting on a bench with his back to the wall, which is a deadly combination visually. It was a very important scene in the movie-it was the scene where he talked about the magic of his relationship with his dead wife, and Meg Ryan hears him on the radio 3000 miles away. Our great cinematographer Sven Nykvist reflected the blinking lights from the Christmas tree onto the glass frame of a lithograph hanging behind Tom. It was absolutely wonderful and lent real magic and emotion to the scene.



Ephron wrote <u>WHEN HARRY MET SALLY.</u>
Stars Billy Crystal & Meg Ryan,
share the famous "table scene".

Q: From having seen all of your films, you've obviously been a student of some creative touches that have been successful in other movies. What are some of the films that influenced your own filmmaking?

A: Stanley Donen is my idol. There's a scene in *Indiscreet* which uses a split-screen of Cary

I love going to the movies. I think the whole experience is better than ever...

Grant and Ingrid Bergman on a telephone call. His hand moves toward her side of the screen, and her body moves slightly, as if in response to it. I wrote several split screen scenes in *When Harry Met Sally* entirely because of that section of *Indiscreet*.

Q: Movie theatres continue to flourish as *the* place to experience films. Do you typically see your own movies in theatres?

A: I love going to the movies. I think the whole experience is better than ever—the drink cup holders, the number of theatres that pop their own popcorn, and especially being able to order your tickets on the phone. My complaint? Oh, I wish the prints were better. If you make movies, you really hate to see them outside New York and Los Angeles because the chances that you'll see a good print of the movie are almost nonexistent.

Pytlak's Practical Projection Pointers Continued From Page 2

percent of the image area of scope. Assuming the same screen height, 1.85:1 flat has 77 percent of the screen area of 2.4:1 scope, but only 65 percent of the light to illuminate it. Instead of putting all possible light onscreen, the flat format wastes 35 percent of it. That's why scope is brighter.

Why Scope Is Usually Sharper And Less Grainy

The same image area argument applies to the image structure (sharpness and graininess) of the picture. In general, the larger the image on the film, the better the quality onscreen. A smaller image requires greater magnification, so grain and dirt look larger onscreen, and any unsharpness or unsteadiness is magnified. For example, with a screen 20 feet high, each frame of a scope film is magnified 348 times in height, and 696 times in width, for an area magnification of about 242,000. On the same screen, a 1.85.1 flat film is magnified 538 times in both width and height, for an area magnification of about 290,000. Even though the scope image onscreen is much wider, the magnification is significantly less. Please note that the image structure advantage of the scope format will depend upon how the movie was photographed. Some very successful scope movies are shot with spherical camera lenses, and a special anamorphic printing lens is used to generate the scope printing negative. These movies require greater magnification of the original negative than movies shot with anamorphic camera lenses, so the sharpness and grain advantage may not be as apparent, but will probably still be better than 1.85:1.

Why Scope Holds Focus Better

Because less magnification is needed to fill a given screen height, scope has greater depth of focus. For example, to fill a screen 20 feet high at a projection throw of 74 feet requires a very

short 42mm focal length lens for flat widescreen, and a 65mm lens for scope. For a given f-number and distance to the screen, the depth of focus is greater for the scope lens (because the magnification is less), meaning that it will be more forgiving of focus drift or film "breathing." During projection, the radiant energy of the lamp quickly heats the film, usually with two 1/96 second bursts of light per frame (assuming a shutter with two 90-degree blades). This rapid heating of the frame causes deformation of the film, due to the different thermal and humidity expansion coefficients of the emulsion and base.

The advantage of scope over flat is especially important when the screen is big and the throw is short.

In other words, each frame of film "warps" somewhat at the instant of projection, depending upon the amount of energy absorbed by the film and the design of the projector gate. "Focus breathing" is usually most obvious in larger theatres because of the larger lamps and higher magnification needed to fill a large screen. The advantage of scope over flat is especially important when the screen is big and the throw is short.

Format Of The Future?

Given this background on all the advantages of the scope format, imagine a 35mm format of the future. What if this new format used the current scope image area, but with an anamorphic lens having a 1.5x "squeeze" rather than the 2x "squeeze" used for 2.4:1? What would the aspect ratio be? How would the new format impact brightness, sharpness, graininess, and focus, compared to current flat widescreen? What projector modifications, if any, would be needed? Would the improvement in image quality be obvious? For the answers to these questions, tune into my next column. (Hint: The "format of the future" has already been proposed and demonstrated. Check the tutorial by Mark Schubin and the references he cites in the August 1996 SMPTE Journal).

SHOWEST

For Theatrical Exhibition And Marketing Promotions

1 9 9 7

QUALIFICATIONS & ELIGIBILITY DATES

Any single in-theater promotion centered around one theme or one film that is designed to attract both frequent and infrequent moviegoers into the theater. Promotions may include:

Community Relations

Lobby Displays Senior Citizen Gro

Contests
Charity Benefits

Senior Citizen Groups

National Promotion Tie-ins

Youth Groups
Local Merchants

New Theater Openings

or any other promotion activity that meets the above criteria.

Any eligible promotion that took place in an independent or chain theater between November 1, 1995, and November 1, 1996.

PREPARATION OF ENTRY

All entries must be submitted in the form of ONE SCRAPBOOK in BINDER FORM. Scrapbooks must not contain any easily breakable elements! We encourage submissions of a 1/2" (VHS) tape. Do not submit audio tape or banners. Only one scrapbook is allowed per entry and must include the following typed information and materials:

- Description of Promotion (include significance & impact)
- Explanation and Detail of Promotion Implementation (include time-line)
- Promotion Budget (total amount spent including trade outs)
- Attendance & Theater grosses during Promotion
- Photographs of the event/promotion
- Media Coverage

JUDGING CRITERIA

All entries are judged in the following areas by a prestigious panel of industry distribution, exhibitor relations and marketing executives:

- Originality, Ingenuity & Creativity
- Execution of Promotion
- Embellishment of National Promotion Materials (if used)
- Utilization of Community Resources
- Attendance & Results (including increase in attendance and boxoffice grosses)

NOTE: Entries are judged on the promotion components only, not the binder presentation.

ENTRY FEE

\$75.00 per entry (no refunds). Payment must accompany entry form and may be submitted by check, payable to The Hollywood Reporter or by credit card (American Express, MasterCard, or Visa).

NOTE: All foreign entries must be paid by credit card only! No foreign bank checks will be accepted.

ENTRY DEADLINE

November 8, 1996

AWARDS

Over \$4,000 in prize money will be awarded at the 1997 ShoWest Convention in Las Vegas. First, Second and Third Place Awards will be given along with the Kodak Award presented to the best promotion aimed at attracting infrequent ticket buyers, and a special International Award for the best foreign in-theater promotion.



CALL-FOR-ENTRY REQUEST FORM

NAME	State of the state			
THEATER	**************************************			
ADDRESS				
CITY		STATE	ZIP	
PHONE		FAX		

DEADLINE FOR ALL ENTRIES IS NOVEMBER 8,1996. ORDER YOUR CALL-FOR-ENTRY FORM TODAY!

Send To: The Movie T.E.A.M. Awards c/o The Hollywood Reporter

5055 Wilshire Blvd., Los Angeles, CA 90036-4396

FOR MORE INFORMATION, CALL (213) 525-2084 OR FAX (213) 525-2090

6 FILM NOTES

Technology Movie Theatre Automation Systems

By Pat Moore, Strong International

Part Two

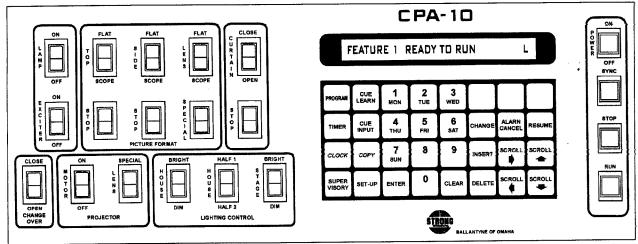
The previous issue of this publication featured an automation primer and an overview of the functions capable of being performed by an automation system. The following completes that article and provides a troubleshooting chart that addresses the most common problems.

The control panel of an automation is in two distinct sections: manual controls on the left and automation functions on the right. This right side operates the various functions through the system known as "automation." Programming of the system's functions during a presentation, such as film, sound formats and lens changes, are accomplished on this right side, along with the basic "start" and "stop" functions.

A well-designed system will also have manual controls on the other side. These switches duplicate the most important outputs of the automation, such as the projector motor, changeover, exciter lamp and other functions. These controls should bypass the automation entirely and are necessary for manual operation of the system components should the automation fail to operate. Those basic controls should always be present on the system, and some additional controls for other booth components might be present as well. Depending on the

booth and the automation itself, some manual controls may not be present on its control panel. In those instances, control of that function should be available at that system itself. For instance, automation systems generally do not have direct manual bypass switches to control the format of the sound processor, but those settings can be changed at the processor itself. A well-designed booth layout includes provisions for manual control of all external systems such as the dimmer, curtain and masking controls, and so forth.

The automation directly controls some devices, such as the projector drive motor and changeover. In addition, it interfaces with other automated devices of the theatre. For example, the automation does not directly control the theatre's house lights. Instead, it tells the house light dimming system to go to certain pre-set lighting levels. Those levels and the rates of change between them are determined by adjustments on the dimmer itself. Other devices with which the automation will interface, depending upon the theatre's complexity, include: automatic lens changer on the projector, sound processor, slide projector, intermission music source, curtain and masking control motors, and other components.



REMEDY **PROBLEM** PROBABLE CAUSE No AC power Check circuit breaker, AC power switch, AC fuse Automation non-functional Check secondary fuse or circuit breaker for system LV power supply No low voltage power NOTE: Most systems use indicator lights on the control panel to show status. They operate from the LV power supply. The POWER indicator generally shows the presence of 110 VAC, while other indicators show that LV power is present Thread correctly (indicator light will be on) System will not start presentation Failsafe threaded improperly System threaded properly, still will Some systems have a FAILSAFE BYPASS switch on the control panel. Flip to BYPASS (if system starts, problem is in the failsafe or its associated wiring and circuitry) Press RESUME to re-start presentation and maintain show status (system may be in "mid show" and cannot operate from the START switch) Turn off system, wait five seconds and turn power back on to re-set Failsafe not in normal mode Flip FAILSAFE BYPASS switch to NORMAL. If system still starts and runs System Failsafe does not stop presentation with no film present without film, problem is in failsafe or its associated wiring and circuitry NOTE: On ORC automations, if the failsafe drops for any reason, the projector will shut itself down unless the automation is not working properly. Make sure that the failsafe is functioning correctly or the projector will be inoperable, unless you BYPASS FAILSAFE, as noted Manually push in the SWITCH/REPLACE switch Xenon lamp will not start The lamphouse door is not closed tight; therefore, the switch is not activated Either tape the switch in place or tape the lamphouse door closed Incorrect number of cues or cue System usually operates but stops Check for proper cues and cue locations on film for unknown reasons during the locations on film show. System remains threaded and Check for cues that are too long that might "double cue" the system (most detectors require cues no longer than 3-4 inches in length) apparently ready to run NOTE: On ORC automations, improperly placed or cue of incorrect lengths will cause automated features of projector (curtains, house lights, music, etc.) to shut down, but motor will continue to run until failsafes are dropped. The INTERMISSION CUE switch is in Turn off the INTERMISSION CUE switch the ON position

Bypass failsafe as noted above

platter system

the show stop)

learned cue times)

Check to be certain failsafe is threaded correctly

Make Sure the xenon bulb is functioning correctly

Check film tension to make sure it is not being taken up too loosely by the

NOTE: some xenon fail devices do not indicate that they were the cause of

NOTE: Some automation systems are equipped with a cue memory feature to eliminate missed cues. The system may be operating from incorrect

Increase "bobbie delay" on the failsafe or automation, if equipped

Program system to memorize new cue times and re-run program

False output from failsafe

Xenon fail device activated show

Cue times memorized for incorrect

stop

show

PROBLEM	PROBABLE CAUSE	REMEDY
System usually operates, but mid- show or end-show functions are	Improper programming	Re-program correctly
always incorrect or not performed	Missing cue tape	Replace cue tape
	Incorrect number of cues or cue	Check for proper cues and cue locations on film
	locations on min	Check for cues that are too long that might "double cue" the system (most detectors require cues no loner than 3-4 inches in length)
System usually operates, but mid- show functions or end show are	Film cues are missed intermittently	Check quality of film cues. Clean or replace cues as required
sometimes incorrect or not performed	·	Check and clean contact rollers on cue detector assembly (if applicable)
All film cues are missed during operation	BYPASS detector accidentally in ON position	Be sure the feature is disabled so that system will accept cues from the cue detector (Some systems have CUE BYPASS feature on the control panel)
	System not accepting cues from control panel	Run a test program to be sure the system accepts cues from the control panel. If it does accept cues from the manual input, problem is in the cue detector or its associated wiring and circuitry (Some systems have a CUE INPUT feature on the control panel)
,		Check that LV power is supplied to the detector
		NOTE: Run a "simulated" show to test the system. Use the tip of an insulated screwdriver to simulate the presence of a film cue in the detector. You should be able to hear relays activate if the detector is operational. Some detector assemblies include internal relays. If they activate and the automation still does not respond, problem is in the main automation or the wiring between it and the detector
System usually operates, but some accessory system (dimmer or sound	External system does not operate	Manually operate the external system to verify its proper operation
system, etc.) does not operate		Test wiring between the automation system and the external system using manual switches on the control panel, if available. If it functions properly, the problem is in the automation, its terminal panel or associated circuitry
	Relays or cables unplugged	Check plug-in relays and cables of the automation to be sure they are fully in their sockets
1		

Random Operational Problems:

- Some systems feature plug-in components and circuit board modules. Inspect edge connectors and sockets for dirt or corrosion. Clean with a suitable electronic contact spray cleaner. Make sure modules are fully seated and secure in their sockets.
- Some systems are modular and are connected via cable assemblies and plugs, Inspect plugs and sockets for secure connections and loose pins. Inspect plug pins and sockets for corrosion and clean if required with s suitable electronic contact spray cleaner
- Check relays for secure fit in their sockets. Inspect relays and sockets for corrosion and clean if required with a suitable electronic contact spray cleaner

Our thanks to Larry Jacobson of LJ Technologies and Jeff Johnson of AMC for their input on the chart



The members of ITEA stand ready to assist you if you have any operational problems with their equipment. Do not hesitate to contact them.

MEMBERS

A&T LJUDPRODUKTION AB

Industrivagen 4 Stockholm, Sweden S-191-62 (46) 8 6230870 FAX: (46) 8 6230798 Anders Uggelberg

AB MUSIK

Klostergade 68 DK 8000 AArhus C Denmark (45) 86 19 87 33 FAX: (45) 86 19 84 42 Asger Bak

ABBOTT THEATRE EOUIPMENT CO., INC.

430 Country Club Drive Bensenville, IL 60106 (708) 860-2121 FAX: (708) 860-5239

Constantine (Connie) Korose Harold Abbott

AGFA DIVISION MILES, INC.

1801 Century Park East Los Angeles, CA 90067 (310) 552-9622 FAX: (310) 203-9672 Paul Bourque

AMERICAN DESK MANUFACTURING COMPANY

2600 West Waters Avenue G. Temple, TX 76504 FAX: (817) 773-7370 **Gary Knight**

AMERICAN SEATING COMPANY

401 American Seating Center Grand Rapids, MI 49504 (616) 732-6493 FAX: (616) 732-6446 Giles L Courtney Albert H. Meyer

AMERICAN THEATRE SUPPLY CO.

529 S. Tryon Street Charlotte, NC 28202 (704) 333-5076 John Ellis Richard P. Cobb

AUDIO VIDEO EQUIPMENT LTD.

Unit 5 115 Elliot Street Howick Auckland New Zeland Phone & FAX (09) 5349313 Ray Bullen

AUDIO VISUAL AND DIGITAL DEVELOPMENT

14 Rue, Gorge De Loup Lyon France 69258 Lyon Cedex 09 France 01033-78-6422-39 FAX: 01033-78-43-42-51 **Didier Rosset** De Vita Alain

AUTO CINE EQUIPMENT

3020 Charlevoix Drive Grand Rapids, MI 49546 (616) 940-0603 FAX: (616) 940 0046 Jon Karell Robert Kleinhans

AUTOMATICKET

110 Industry Lane P.O. Box 296 Forest Hill, MD 21050 (410) 879-3022 FAX: (410) 838-8079 Gorman W. White, Jr. Gorman White, Sr.

JON BAJON

2611 N. Dumont Street Baton Rouge, LA 70814 (504) 275-9914 FAX: (504) 272-3841 Jon Bajon

BALLANTYNE OF OMAHA/STRONG INTERNATIONAL

4350 McKinley St. Omaha, NE 68112 (402) 453-4444

FAX: (402) 453-7238 John P. Wilmers Ronald H. Echtenkamp

BAY AREA CINEMA PRODUCTS -

1025 Pine Meadows Court Martinez, CA 94553 (510) 372-7603 FAX: (510) 372-7658 Sam Chavez

BELL THEATRE SERVICES, LTD.

Unit 19, Theatre Studios Station Road Borehamwood, Herts WD6 1 DE U.K. 181-207-5131 FAX: 181-207-5100

Max Bell **Sean Downey**

BGW SYSTEMS, INC.

13130 Yukon Ave .. Hawthorne, CA 90250 (800) 468-AMPS FAX: (310) 676-6713 **Brian Wachner** Joe DeMeo

BOSTON LIGHT AND SOUND, INC.

124 Brighton Avenue Boston, MA 02134-2811 (617) 787-3131 FAX: (617) 787-4257 Larry Shaw Chapin Cutler

BOXOFFICE MAGAZINE

6640 Sunset Blvd. Suite 100 Hollywood CA, 90028 (213) 465-1186 Ray Greene **Bob Vale**

CAL-RAND INC.

7502 Greenville Avenue Suite 400, Dallas, TX 75231 (214) 369-1034 FAX: (214) 369-1768 Randy Taylor **Brooke Michal**

CAPITAL CITY SUPPLY CO. INC.

2140 B. Jackson Parkway NW Atlanta, GA 30325 (404) 792-8424 FAX: (404) 792-1424

Don Howell Don Hudspeth

CENTURY PROJECTOR CORP.

(See Ballantyne of Omaha)

CHANGE-AD LETTER COMPANY

20954 Currier Road Walnut, CA 91789 (909) 598-1996 FAX: (909) 598-2251 Susie Alofaituli Jody Snyder

CHRISTIE INCORPORATED

10550 Camden Dr. Cypress, CA 90630 (714) 236-8610 FAX: (714) 229-3185 Jack M. Kline Joe Delgado

CINEMA EQUIPMENT

P.O. Box 1020 91 Traelgar Street Nelson, New Zealand (64) 3 548-3855 FAX: (64) 3 548-3906 M.J. Christensen

CINEMA EQUIPMENT INC.

1375 N.W. 97th Avenue, Suite 12 Miami, FL 33172 (305) 594-0570 FAX: (305) 592-6970 Guillermo Younger Peter Richards

CINE-WAY SERVICE CO.

7200 No. Claremont Avenue Chicago, IL 60645 (312) 764-6093 FAX: (312) 465-5281 George Fukumizu

CINEMA FILM SYSTEMS/RENTEC

791 N. Benson Upland, CA 91786 (909) 931-9318 FAX: (909) 949-8815 Ron Offerman Dick Niccum

CINEMA GROUP, LTD.

208 Rutherford Drive Danville, CA 94526 (510) 820-4350 FAX: (510) 838-5655 Clyde McKinney Michael Karagosian

CINEMECCANICA U.S. INC.

8753 Lion St.
Rancho Cucamonga, CA 91730
(909) 481-5842
FAX (909) 481-5845
Thomas H. Brenner
Sara Fuller
Viale Campania, 23
Milano, Italy 20133
011 -39-2-71941
FAX: 011 -7-010-0470
Victor Nicelli

CINESOUND & PROJECTION

258 Raleigh Avenue Scarbough, Canada MIKIA8 (416) 269-1066 FAX: (416) 269-7991 Douglas Mahaney

CLACO EQUIPMENT AND SERVICE INC.

1212 South State
Salt Lake City, UT 84111
(801) 355-1250
FAX: (801) 355-1259
Clayton R. Stauffer
Dennis Lunt

COMMUNITY PROFESSIONAL LOUDSPEAKERS

333 East Fifth Street Chester, PA 19013-4511 (215) 876-3400 FAX: (215) 874-0190 Todd Rockwell

COMPONENT ENGINEERING

3601 Gilman Avenue West Seattle WA 98199 (206) 2849171 FAX: (206) 286-4462 Bill Purdy

CONTINENTAL FAR EAST INC.

Sasaki Building 18-9 Roppongi 3-Chome, Minato-Ku Tokyo, Japan 106 (3) 3583-8451 FAX: (3) 3589-0272 Eddie Miyahara Ike Morikubo

CREST AUDIO, INC.

100 Eisenhower Drive Paramus, NI 07652 (201) 909-8700 FAX: (201) 909-8744 Paul Shiner Craig Hannabury

CREST SALES USA

9110 E. Nichols Avenue. Suite 200

Englewood, CO 80112 (303) 792-8710 FAX: (303) 790-8907 Bob Pinkston Dave Clingman

J.W. DAVIS & ASSOCIATES

P.O. Box 4634 Walnut Creek, CA 94596 (510) 933-3577 FAX: (510) 933-3578 Linda & John W. Davis

D&M PROJECTOR SERVICE INC.

441 S. Arlington Hts. Road Elk Grove Village, IL 60007 (708) 593-0456 FAX: (708) 593-4996 **Donald S. Markus**

DECATRON N.V.

Kampioenschapslaan 1 Brussel Belgium 1020 (32) 2-474-27-50 FAX: (32) 2-474-27-56 Joost Bert Luc Van de Casseye

DECOUSTICS LIMITED

65 Disco Road Etobicoke Ontario Canada M9W 1M2 (800) 387-3809 FAX (416) 675-5546 W. Stephen Wilson

DIGITAL THEATER SYSTEMS, L.P.

31352 Via Colinas #101 Westlake Village, CA 91362 (818) 706-3525 FAX (818) 706-8355 Bill Neighbors Walter Browski

DOLBY LABORATORIES

100 Potrero Avenue San Francisco, CA 94103 (415) 558-0200 FAX:(415) 863-1373 Ioan Allen Sabine Gonzalez

EASTMAN KODAK COMPANY

6700 Santa Monica Blvd. Hollywood, CA 90038 (213) 464-6131 FAX (213) 468-1568 Terri Westhafer John Pytlak

ENTERTAINMENT EQUIPMENT CORPORATION

712 Main Street Buffalo, NY 14202 (800) 448-1656 FAX: (716) 852-4330 Jim A. Lavorato

EPRAD, INC.

2541 Tracy Rd. Toledo, OH 43619 (419) 666-3266 FAX: (419) 666-6534 Ted Stechschulte

EXA INDÚSTRIES PTE. LTD.

81 Genting Lane #02-01 Everich Industrial Building Singapore 349566 (65) 841-7800, (65) 841-7200 FAX: (65) 748-0672

Horace Wee

FRAZIER DMSION OF SOUND CRAFT SYSTEMS, INC

Route 3, Box 319 Morrilton, AR 72110 (501) 727-5543 FAX: (501) 727-5402 J.E. Mitchell Jeffrey Zimmerman

GEMINI INC.

103 MensingWay Cannon Falls, MN 55009 (507) 263-3957 FAX: (507) 263-4887 Bill Fredrickson

GENERAL AMERICAN THEATRE SUPPLY

919 S.W. Taylor Street, Suite 900 Portland, OR 97205 (503) 221-0213 FAX: (503) 228-5032 Timothy L. Reed David Ballew

GENERAL SOUND

146 Blor Street West Toronto Ontario M15 1P3 (403) 652-5188 FAX: (403) 652-5187 Barry Blackburn

GOLDBERG BROTHERS, INC.

8000 E. 40th Ave. Denver, CO 80207 (303) 321-1099 FAX: (303) 388-0749 Randy Urlik

HADDEN THEATRE SUPPLY COMPANY

10201 Bunsen Way Louisville, KY 40299 (502) 499-0050 FAX: (502) 499-0052 Louis Bornwasser Rose Seidenfaden

HAFLER PROFESSIONAL DIV. OF ROCKFORD CORP.

546 A. Rockford Drive Tempe, AZ 85281 (800) 366-1619 FAX: (602) 894-1528 Rick Gentry Margie Williams

HARKNESS HALL LTD.

The Gate Studios, Station Road Borehamwood, Herts England WD6 1DQ (44) 181 953-3611 FAX: (44) 181-207-3657 Eddie Daniels John Lawton

HARRAH'S THEATRE EQUIPMENT COMPANY

25613 Dollar Street #l Hayward, CA 94544 (510) 881-4989 FAX: (510) 881-0448 Jerry Harrah Dennis Wilson

HIGH PERFORMANCE STEREO

64 Bowen Street Newton Centre, MA 02159-1820 (617) 244-1737 FAX: (617) 244-4390 John F. Allen

HITCHFIELD ENTERPRISES, INC

11055 Alberta Drive Brighton, Ml 48116-9661 (810) 632-9066 FAX: (810) 632-9081 Gary Hitchens

HOLLYWOOD THEATRE EQUIPMENT, INC.

3300 North 29th Avenue, Suite 104 Hollywood, FL 33020 (954) 920-2832 FAX: (954) 925-3874 Don R. Gallagher Debbie Gallagher Beans

JOE HORNSTEIN, INC.

10 Sturbridge Court Nanuet, NY 10954 (914) 623-3495 FAX: (914) 623-6645

Lee Hornstein

HURLEY SCREEN CORP.

110 Industry Lane, P.O. Box 296 Forest Hills, MA 21050 (410) 878-3022 FAX: (410) 838-8079 Gorman S. White, Jr. Gorman S. White, Sr.

HUSSEY SEATING CO.

Dyer St., N.
Berwick, ME 03906
(207) 676-2271
FAX: (207) 676-2222
Jim Chadbourne

INTERNATIONAL CINEMA EOUIPMENT, INC.

100 N.E. 39th Street Miami, FL 33137 (305) 573-7339 FAX: (305) 573-8101 Steven Krams Dara Reusch

IN-TOUCH TECHNOLOGIES, LTD.

P.O. Box 20411 New York, NY 10017-0004 (212) 697-4600 FAX: (212) 697-4652 Jay Maller

IRWIN SEATING COMPANY

P.O. Box 2429 Grand Rapids, MI 49501 (616) 784-2621 FAX: (616) 7845819 Bill Marsh Paul Winter

JBL PROFESSIONAL

8500 Balboa Blvd. Northridge, CA 91329 (818) 895-3481 FAX: (818) 830-1220 Mark Mayfield (610) 543-4677 FAX: (610) 543-6799 Bill Hamilton

KARASYNC DIGITAL AUDIO, INC.

17 Washington Street, 3rd Floor South Norwalk, CT 06854 (203) 899-0671 FAX: (203) 348-1430 John J. Karamon Russ Varcoe

KELMAR SYSTEMS, INC.

284 Broadway Huntington Station, NY 11746 (516) 421-1230 FAX: (516) 421-1274 Andrew Margolin

KILCULLEN MARKETING

P.O. Box 64545 Unionville, Ontario L3R OM9 (905) 479-6786 FAX: (905) 479-6865 John Kilcullen Gaeten Ramondon

(514) 679-1283 FAX: (514) 679-1319 **Robert Dupre**

KING CINEMA SERVICES, LTD.

14566 Yellowhead Trail Edmonton, Alberta (Canada) T5L 3C5 (403) 455-1622 FAX: (403) 455-0663

Terry Yushchyshyn Eldon Wilson

KINOTECHNIKA PRAHA a.s.

Vaclavske nam. 43/11 Sch.
Praha 1 Czech Republic CZ-11648
0042-2-24228888
FAX: 0042-2-24215177
Jaroslav Novotny
Jiri Folvarchi

KINOTON GmBH

Industriestrabe 20a Germering, Germany 82110 (089) 89 4446-0 FAX (089) 8 404002 Renate Zoller

KINOTONE, INC.

KINTEK, INC.

P.O. Box 9143, 224 Calvary St. Waltham, MA 02154 (617) 894-6111 FAX: (617) 647-4235 Zaki Abdun-Nabi

THE KNEISLEY ELECTRIC CO.

P.O. Box 4692
Toledo, OH 43610-0692
(419) 241-1219
FAX: (419) 241-9920
Robert Freeman
Harry Ewell
John Crowl

KOALA CORPORATION

4390 McMenemy Street St.Paul, MN 55127-6004 (612) 490 1535 FAX: (612) 490-1859 Rick Robbins Phil Richard

LaVEZZI PRECISION, INC.

Glendale Heights, IL 60639 (708) 582-1230 FAX: (708) 582-1238 Toll Free # 800 323-1772 Albert LaVezzi

999 Regency Drive

Douglas E. Kremer

LAWRENCE METAL PRODUCTS, INC.

P.O. Box 400-M, 260 Spur Drive S. Bayshore, NY 11706 (516) 666-0300 FAX: (516) 666-0336 Steve Lawrence Sam Goldman

LJ TECHNOLOGIES, INC.

9017 W. 51st Street Merriam, KS 66203 (913) 789-8111 FAX: (913) 789-8088 Larry Jacobson Debra Weaver

LUCASFILM LTD./THX

Box 2009 San Rafael, CA 94912 (415) 662-1939 FAX: (415) 662-2186 Monica Dashwood Patrick Artiaga

THE MARBLE COMPANY

P.O. Box 160030 Nashville, TN 37216 (800) 759-5905 FAX: (615) 228-1301 Ron W. Purtee Elizabeth E. Langley

MARCEL DESROCHERS, INC.

3500, rue Rachel St. est Montreal, Quebec HlW lA6 (514) 526-2686 FAX: (514) 526-3593 Marcel Desrochers Gerry Nadeau

MARIPLEX CINEMA SUPPLY

P.O. Box 1031 Stellarton, Nova Scotia BOK 150 (902) 755-4864 FAX: (902) 755-7640 Kevin J. MacLeod Brian MacLeod

MARK IV CINEMA SYSTEMS

600 Cecil St. Buchanan, MI 49107 (616) 695-6831 FAX: (616) 695-1304 **Jim Long**

MID AMERICA MARKETING ASSOCIATES, INC.

245 West Roosevelt Road Bldg. 8,
 Suite 51, West Chicago, IL 60185 (708) 229-1295
 FAX: (708) 229-1299
 Janine Masten

MONARCH THEATRICAL SUPPLY

104 N. 6th Street Springfield, IL 62701 (217) 788-5220 FAX: (217) 788-5207 Fred Walraven

MOTION PICTURE THEATRE ASSOCIATION OF CANADA

1303 Yonge Street Toronto Ontario M4T 2Y9 (416) 323-7214 FAX: (416) 323-6633 **Dina Lebo**

MTS NORTHWEST SOUND, INC.

7667 Cahill Road Minneapolis, MN 55439 (612) 829-0161 FAX: (612) 829-0166 John Ayotte 1802 Victory Blvd. Glendale, CA 91201 (818) 247-8667 FAX: (818) 247-3508 Jerry Van de Rydt

NATIONAL AMUSEMENTS, INC.

Dedham, MA 02026 (617) 461-1600 X260 FAX: (617) 461-2955 Glenn A. Terrell Peter J. Brady

200 Elm Street

NATIONAL CINEMA SERVICE CORP.

1305 Distributors Row, Suite I Harahan, LA 70123 (504) 734-0707 FAX: (504) 734-0700 Charles A. Achee, Jr. Christopher Pierce

NCS CORPORATION

4897A West Waters Avenue Tampa, FL 33634 (813) 887-3957 FAX: (813) 885-6154 Barney H. Bailey

Barney H. Baile Walter Beany

NEUMADE PRODUCTS CORPORATION/ XETRON DIVISION

200 Connecticut Avenue
P.O. Box 5001
Norwalk, CT 06856
(203) 866-7600
FAX: (203) 866-7522
Ronald N. Jones
Mark Smith/Xetron Division

NEVADA AUDIO VISUAL SERVIČES, INC.

3062 Sheridan Street Las Vegas, NV 89102 (702) 876-6272

L.E. Larry Little

NEW ENGLAND THEATRE SERVIVCE

295 Treadwell Street Hamden, CT 06514 (202) 281-6583 FAX: (203) 288-6484 **Skip Gelati**

NICK MULONE & SON

100 Highland Avenue Cheswick, PA 15024 (412) 274-6646 FAX: (412) 274-4808 Nick Mulone

NORTHWEST THEATRE EQUIPMENT COMPANY

17 South Idaho Street Wendell, Idaho 83355 (208) 536-5489 FAX: (208) 536-5308 John Eickhof

OKLAHOMA THEATRE SUPPLY COMPANY

628 W. Sheridan Avenue Oklahoma City, OK 73102 (405) 236-8691

Maxine Peek

OMNITERM DATA TECHNOLOGY LTD.

2785 Skymark Avenue, Unit 1 Mississauga, Ontario Canada L4W 4Y3 (905) 629-4757 FAX:(905) 629-8590 Ed Coman Gregory Coman

ORC LJGHTING PRODUCTS

1300 Optical Dr. Azusa, CA 91702 (818) 969-3355 FAX: (818) 969-2260

George Bachar Stephanie Farnsworth

OSRAM SYLVANIA INC

100 Endicon Street Danvers, MA 01923 (508) 750-2232 FAX: (508) 750-2630 John Dawsey Paul Caramagna

P.S. ONIX Ltd.

P.O. Box 48-065 Silverstream 6430 New Zealand (64) 4 527-8821 FAX: (64) 4 527-8961 Ewan Cole

PACER-CATS

3701 Wilshire Blvd., Suite 9th Floor Los Angeles, CA 90010 (213) 388-7100 FAX: (213) 388-8666 **Del Banio**

355 Inverness Drive South Englewood, CO 80112 (303) 649-9818 FAX: (303) 643-3868

Jon Nottingham

PHOTOVISION

397-A-1B Shop No. 7 Naaz Cinema Compound Dr. Bhad Kamkar Marg Lamington Road, Bombay 400 004 (91) 223862345 FAX: (91) 223862342 Daulat Sadarangani

PROCTOR COMPANIES

10497 Centennial Road Litteton, CO 80127 (303) 973-8989 FAX: (303) 973-8884 Rick Greene Bruce Proctor

PRODUCT SALES ASSOCIATES, INC.

170 Cherry Valley Avenue West Hempstead, NY 11552 (516) 485-9181

William J. Gearns

OSC AUDIO PRODUCTS, INC.

1675 McArthur Blvd. Costa Mesa, CA 92626 (714) 754-6175 FAX: (714) 654-6174 Peter Kalmen Barry Ferrell

RINGOLD CINEMA EQUIPMENT CO, INC.

11155 D. South Towne Square St. Louis, MO 63123 (314) 487-3283 FAX: (314) 487-3297 John M. Mattler Michael D. Mattler

RMS SERVICE AND ELECTRONICS, INC.

250 West 49th Street New York NY 10019 (212) 586-4900 FAX:(212)586-5069 Roger Getzoff

SCHNEIDER CORPORATION OF AMERICA

400 Crossways Park Dr. Woodbury, NY 11797 (516) 496-8500 FAX: (516) 496-8524 Dwight Lindsey Henry W. Greese

SCHULT INDUSTRIES, INC.

318 Cedar Pleasant Hill, MO 64080 (800) 783-8998 FAX: (816) 540-4790 Robert E. Schult Bill Lustig

SEATING CONCEPTS

4901-600 Morena Blvd. San Diego, CA 92117-3429 (619) 581-5715 FAX: (619) 581-5725 James Walsh

SHIP'N OUT COMPANY

Route 22, R.D. /nb6 Brewster, NY 10509 (914) 278-6878 FAX: (914) 278-6472 **John G. Soltes**

SLIPPER THEATRE SUPPLY INC.

1502 Davenport Street Omaha NE 68102 (402) 341-5715 FAX: (402) 341-7856 Gary Peterson Roger Bockert

SMART THEATRE SYSTEMS

5945 Peachtree Corners East Norcross, GA 30071 (800) 45-SMART (770) 449-6698 FAX: (770) 449-6728

Norm Schneider

SONY CINEMA PRODUCTS CORPORATION

10202 West Washington Blvd. Culver City, CA 90232 (310) 280-5777 FAX (310) 280-2024 Dan Taylor Elizabeth Figge

STAR CINEMA SYSTEMS -----

10 Ivy Lane #9 Englewood, NJ 07631 (201) 894-8750 FAX (201) 894-8685 Steve Tanney

STEIN INDUSTRIES, INC.

22 Sprague Ave.. Amityville, NY 11701 (516) 789-2222 FAX: (516) 789-8888 Stuart Stein Andrew Stein

STRONG INTERNATIONAL

(SEE BALLANTYNE OF OMAHA)

SYSTEMS & PRODUCTS ENGINEERING CO. (SPECO)

709 N. 6th St. Kansas City, KS 66101 (913) 321-3978 FAX: (913) 321-7439

George W. Higginbotham Eugene R. Higginbotham

TANKERSLEY ENTERPRISES

P.O. Box 2039 Denver, CO 80201 (303) 296-8077 (303) 296-4080

Robert K. Tankersley Steve Tankersley

TECHNIKOTE CORPORATION

63 Seabring St.
Brooklyn, NY 11231
(718) 624-6429
FAX: (718) 624-0129
Sol Shurpin
Mitch Schwam

THEATRE SERVICES CORP.

800 Brookhurst Drive P.O. Box 835932 Richardson, TX 75080 (214) 690-0615 FAX: (214) 699-7355 Al Wigington Barbara Wigington

THEATRE SERVICE & SUPPLY

9826 Glenoaks Blvd. Sun Valley, CA 91352 (818)767 0068 FAX: (818) 767-0540 Bill Miller Lori Morris

TECHNICOLOR ENTERTAINMENT SERVICES

202 Rochester Avenue Ontario, CA 91761 (909) 467-2222 FAX: (909) 467-2251 Drake Woodworth Dan Lynch

TVP-THEATRE & VIDEO PRODUCTS

921 N.E. 79th Street Miami, FL 33138 (305) 754-9136 FAX: (305) 759-0863 Richard Fowler John T. Gamble

ULTRA STEREO LABS, INC.

18730 Oxnard St., #208 Tarzana, CA 91356 (818) 609-7405 FAX: (818) 609 7408 Felicia & Jack Cashin Clint Koch

ULTRATECH, INC.

P.O. Box 436 Homestead, PA 15120 (412) 469-8324 FAX: (412) 469-9351 Donald Wunderlich Charles Shoemaker Jr.

VARI INTERNACIONAL,

S A. DE C.V.
Palenque No. 663
Col. Verbz Narvarte
Mexico D.F. 03600
(525) 604-1929
FAX: (525) 605-9656
Hugo Pabno

WAGNER ZIP CHANGE, INC.

3100 Hirsch St. Melrose Park, IL 60160 (708) 681-4100 FAX: (708) 681-4165 James W. Leone Joseph Mennella Michelle Forys

WIL-KIN

70 East Lake Street Suite 1600 Chicago, IL 60601 (312) 726-5300 FAX: (312) 726-2732 John Wolski

EDW. H. WOLK, INC.

921 S. Jefferson Street Chicago, IL 60607 (312) 939-2720 FAX: (312) 939-0654 Charles Wolk Norman Lauterbach

WORRELL SOUND & PROIECTION SUPPLY

Drawer 1527 Whiteville, NC 28472 (800) 552-7502 FAX: (800) 552-7501 Bruce Worrel Diann Worrell

XENOTON LLC

Pwtyoke U.6. Budapest Hungary 1225 (36-1) 226-3507 FAX (36-1) 226-3507 Edit Mathe

EXECUTIVE DIRECTOR

, 2,

244 W. 49th St. #200 New York, NY 10019 (212) 246-6460 FAX (212) 265-6428 Robert Sunshine

Advent of Silverless Soundtracks

Silver analog soundtracks on motion pictures have been the standard since sound was introduced to movies. In recent years, environmental concerns have arisen regarding silverbearing products.

Recent developments of bright red LED's, audio technology, and learnings from digital tracks now make a path toward silverless analog tracks feasible. This is an important project, not only from a quality perspective, but also from an environmental one. Both the silver itself and the accompanying chemicals used in the applicating process are coming under closer scrutiny due to potentially damaging properties. The conversion to infrared soundtracks on film would eliminate those concerns.

Currently, projector and equipment manufacturers are developing and marketing red LED readers for many advantageous reasons: dual digital and analog capability, longer xenon bulb life, increased stereo separation, wider frequency response, and reduction of noise distortion. It is this technology that will allow analog tracks without silver to be introduced.

The path toward this conversion, which is strongly advocated by a number of manufacturers and laboratories, is a multi-step process. The first step will include some changes in the way silver soundtracks are made, to enable prints to be used at maximum performance on either red LED readers or the existing readers meant for silver tracks. The second

step will be the wide conversion of projectors to red LED readers. The final step, when the population of red LED readers is sufficient, will be to convert to silverless soundtracks and implement procedures that will minimize quality degradation in any remaining non-LED projectors.

No small group of companies can make this conversion occur overnight. It will take the support of the studios, sound houses, distributors, equipment manufacturers, and the theatres.

If you are interested in learning more about LED red readers, Dolby and Ultra-Stereo are two of the primary manufacturers. All of the major projector manufacturers have these readers available as well and are equipped to provide theatres with the technology.

EASTMAN KODAK COMPANY 343 State Street Rochester, New York 14650-0315

ADDRESS CORRECTION REQUESTED

Publication No. H-50-41 • Printed in the U.S.A. Oct./96

BULK RATE U.S. POSTAGE PAID PERMIT 368 SANTA ANA, CA